

#### **Operator Assisted Drive Test Report**

#### Bhopal- Delhi Railway Route February 2024 By TRAI Regional Office Bhopal

The Operator Assisted Drive Test has been carried out by Regional Office, Bhopal with the help of Telecom Service Providers for Bhopal- to Delhi rail route. The drive test covered drive route of around 700 KMs. LSA covered – MP,UPW, Rajsthan, UPE and Delhi

| TSP    | Network tested | From station to station                | Date & Time |
|--------|----------------|--|-------------|
| Airtel | 2G & Volte     | Bhopal to Nizamuddin                   | 22/02/2024  |
| BSNL   | 2G & 3G        | Bhopal to Nizamuddin                   | 22/02/2024  |
| JIO    | VoLTE          | Rani Kamlapati Bhopal to<br>Nizamuddin | 21/02/2024  |
| VIL    | 2G, 3G & VoLTE | Bhopal to Delhi                        | 24/02/2024  |

#### Key Performance Indicators:

| KPI               | Benchmark | Observations  |  |  |
|-------------------|-----------|---|--|--|
| Block call rate % | ≤3%       | All TSPs achieved the benchmark                               |  |  |
| Drop call rate %  | ≤2%       | All TSPs achieved the benchmark, Except Vi<br>in 2G & VoLTE   |  |  |
| CSSR %            | ≥95 %     | All TSPs achieved the benchmark                               |  |  |
| Mobility HOSR %   | ≥95%      | All TSPs achieved the benchmark , except<br>BSNL in 3G.       |  |  |
| Good RX Quality % | ≥95%      | No TSP achieved the Rx Quality benchmark<br>in any technology |  |  |

## Overview

Regional Office, TRAI Bhopal conducted Operator Assisted Drive Test. The performance of Airtel, BSNL, Vodafone Idea and Jio was monitored across various technologies (2G, 3G, 4G & 5G). The test results obtained from these drive tests were utilized to assess the network quality for Voice and Data services.

Voice: Coverage, Quality, Handover Success Rate, Call Setup Success Rate, Drop Call Rate and Block Call Rate.

Data: Download Throughputs

#### Drive Test Details :

#### **Voice Tests:**

- i. 2G measurement UE Locked in 2G
- ii. 3G measurement UE in Dual mode (2G and 3G)
- iii. 4G measurement UE in Free mode

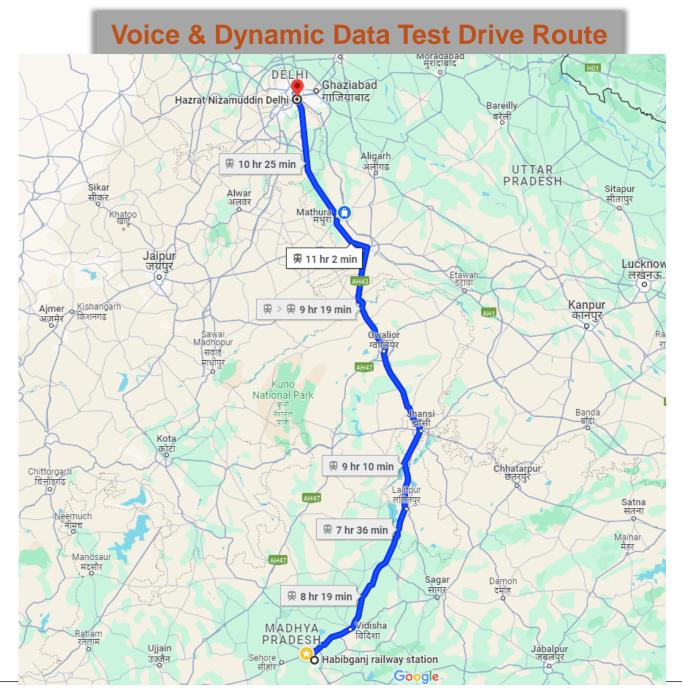
Calls were made for the **180-sec** duration with a wait time of **10 sec** between calls in all technologies.

#### Data Tests:

**Dynamic data –** repeat data file download ( to check throughput on the entire route)

- i. 3G measurement UE in 3G File Size- 20MB
- ii. 4G measurement UE in LTE File Size- 40MB
- iii. 5G measurement UE in 5G File Size- 200MB

### Overview

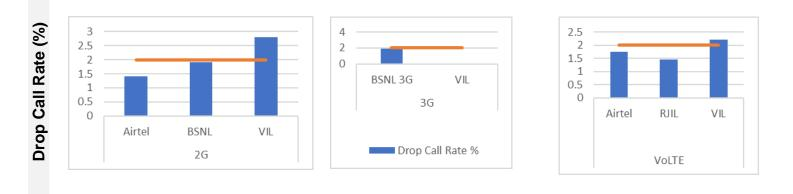


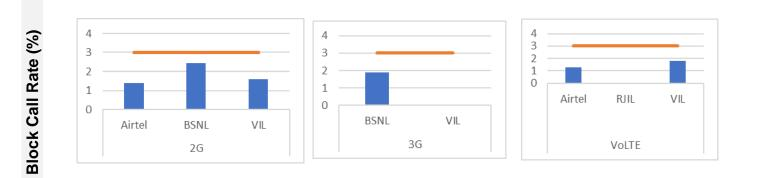
#### List of important stations covered during the drive test

| Bhopal / Rani Kamla Pati |  |
|--------------------------|--|
| Vidisha                  |  |
| Bina                     |  |
| Jhansi                   |  |
| Gwalior                  |  |
| Agra                     |  |
| Mathura                  |  |
| New Delhi / Nizamuddin   |  |

# Voice Calls

**QoS compliance** of the TSPs for Voice across technologies 2G/3G/4G-VoLTE:





| KPIs              | 2G     |      | 3G   |      | VoLTE |        |      |      |     |
|-------------------|--------|------|------|------|-------|--------|------|------|-----|
|                   | Airtel | BSNL | VIL  | BSNL | VIL   | Airtel | BSNL | RJIL | VIL |
| Drop Call Rate %  | 1.40   | 1.90 | 2.8  | 1.94 | NA    | 1.74   | NA   | 1.46 | 2.2 |
| Block Call Rate % | 1.38   | 2.44 | 1.60 | 1.90 | NA    | 1.28   | NA   | NA   | 1.8 |

a) All TSPs have met the 2% QOS benchmark of Drop Call Rate (DCR%) except Vi in 2G & VoLTE

b) Call Block Rate (CBR%) benchmark of 3% was achieved by all TSP's.

# **Voice Calls**

#### **Key Observations**

#### Coverage

a) Percentage of coverage samples for  $2G \ge -85$  dBm.

|            | 2G     |       |       |  |
|------------|--------|-------|-------|--|
| TSPs       | Airtel | BSNL  | VIL   |  |
| Coverage % | 59.07  | 53.72 | 59.07 |  |

b) Percentage of coverage samples for  $3G \ge -90$  dBm

| TOD        | 3G   |    |  |
|------------|------|----|--|
| TSPs       | BSNL | VI |  |
| Coverage % | 53.9 | NA |  |

b) Percentage of coverage samples for LTE  $\geq$  -110 dBm.

| TSPs       | VoLTE  |      |       |       |  |
|------------|--------|------|-------|-------|--|
| 1042       | Airtel | BSNL | JIO   | VIL   |  |
| Coverage % | 88.32  | NA   | 97.25 | 90.26 |  |

c) Percentage of time spent on 3G/4G network

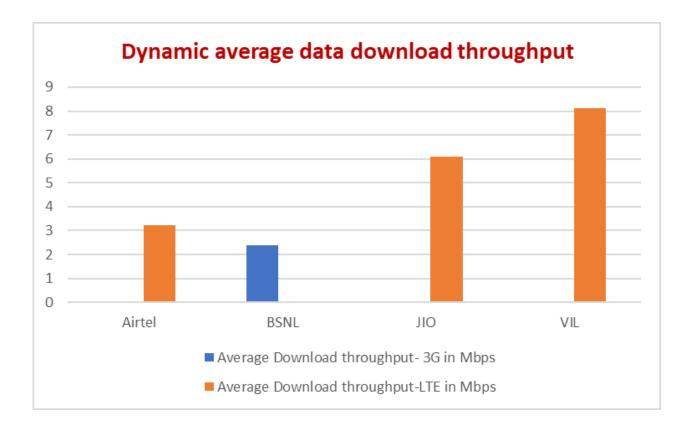
|                          | 3G    |     | VoLTE  |      |     |       |
|--------------------------|-------|-----|--------|------|-----|-------|
| TSPs                     | BSNL  | VIL | Airtel | BSNL | JIO | VIL   |
| Time Spent on 3G/4G<br>% | 90.41 | NA  | 100    | NA   | 100 | 77.84 |

#### **Key Observations**

# Data Services Dynamic

Dynamic Data -Download Throughput was tested.

#### Data Download Performance – Dynamic 3G/4G/ 5G Network



| TSP  | Airtel | BSNL | JIO  | VIL  |
|--|--------|------|------|------|
| Average Download throughput- 3G<br>In Mbps | NA     | 2.4  | NA   | NA   |
| Average Download throughput-LTE in Mbps    | 3.22   | NA   | 6.08 | 8.13 |
| Average Download throughput- 5G in Mbps    | NA     | NA   | NA   | NA   |

# Summary

#### **City Level Summary- Voice**

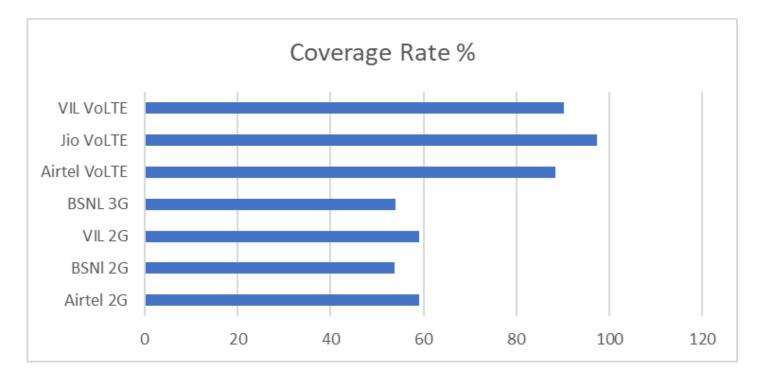
| TSP ( For 2G)     | Airtel | BSNL  | JIO | VIL   |
|-------------------|--------|-------|-----|-------|
| Call attempts     | 217    | 164   | NA  | 249   |
| Block call rate % | 1.38   | 2.44  | NA  | 1.60  |
| CSSR %            | 98.62  | 96.34 | NA  | 98.4  |
| Drop call rate %  | 1.40   | 1.90  | NA  | 2.8   |
| Mobility HOSR %   | 95.83  | 96.9  | NA  | 97.11 |
| RX Quality %      | 93.21  | 85.5  | NA  | 84.35 |
| Average CST Sec   | 3.64   | 180   | NA  | 3.66  |

| TSP ( For 3G)     | BSNL  | VI |
|-------------------|-------|----|
| Call attempts     | 158   | NA |
| Block call rate % | 1.90  | NA |
| CSSR %            | 98.10 | NA |
| Drop call rate %  | 1.94  | NA |
| Mobility HOSR %   | 94.5  | NA |
| RX Quality %      | 85.16 | NA |
| Average CST (Sec) | 140   | NA |

| TSP ( For VoLTE)  | Airtel | BSNL | JIO   | VIL   |
|-------------------|--------|------|-------|-------|
| Call attempts     | 234    | NA   | 137   | 265   |
| Block call rate % | 1.28   | NA   | -     | 1.8   |
| CSSR %            | 98.72  | NA   | 96.35 | 98.2  |
| Drop call rate %  | 1.74   | NA   | 1.46  | 2.2   |
| Mobility HOSR %   | 97     | NA   | 99.02 | 99.11 |
| RX Quality %      | 80.03  | NA   | 81.84 | 80.99 |
| Average CST(Sec)  | 1.50   | NA   | 2.10  | 1.72  |

RF Coverage relates to the geographical footprint within the system that has sufficient RF signal strength to provide for a call session. The Coverage rate is calculated on the basis of % of samples in which the Rx level  $\geq$  -85 dBm, RSCP is  $\geq$  -90 dBm & RSRP  $\geq$  -110dBm. The details are as follows.

| TSP          | Coverage Rate % |
|--------------|-----------------|
| Airtel 2G    | 59.07           |
| BSNI 2G      | 53.72           |
| VIL 2G       | 59.07           |
| BSNL 3G      | 53.90           |
| VIL 3G       | NA              |
| Airtel VoLTE | 88.32           |
| Jio VoLTE    | 97.25           |
| VIL VoLTE    | 90.27           |



#### **TSP-Airtel**

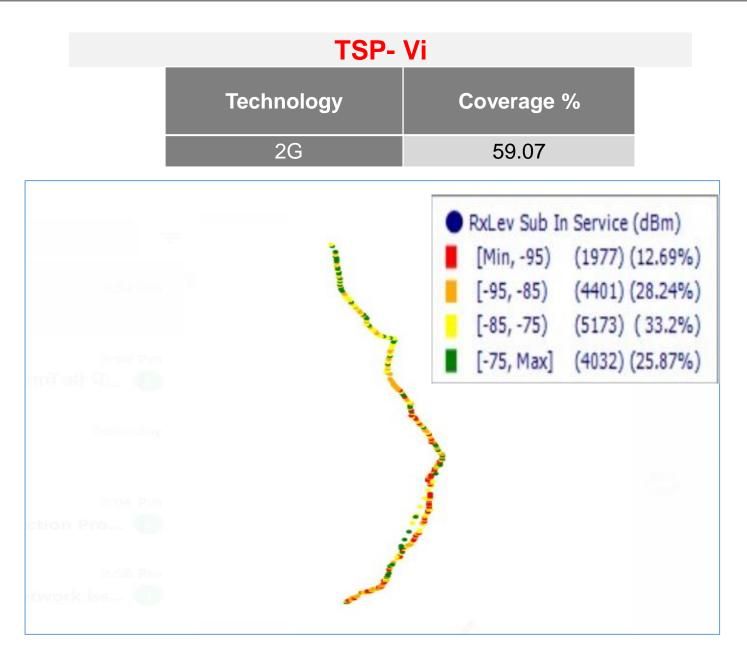
| Technology | Coverage % |
|------------|------------|
| 2G         | 59.07      |
|            |            |

|                 | 2G        |       |         |
|-----------------|-----------|-------|---------|
| Overall RxLevel | # Samples | % PDF | Legends |
| [Max, >=-75]    | 949070    | 33.66 |         |
| [-75, >=-85)    | 716657    | 25.41 |         |
| [-85, >=-95)    | 931230    | 33.02 |         |
| [-95, >=Min)    | 222934    | 7.91  |         |
| Total           | 2819891   | 100   |         |

#### **TSP-BSNL**


| Technology  | Coverage % |
|---|------------|
| 2G  | 53.72 %    |
| Legend<br>BPL-ND 2G - RxLev<br>• -75 to 0 (6929                             |            |
| -75 to 0 (6925<br>-85 to -75 (7773<br>-95 to -85 (7366<br>-120 to -95 (5297 | 316) 704)  |
| <u>.</u>  |            |

|                 | 2G        |        |         |
|-----------------|-----------|--------|---------|
| Overall RxLevel | # Samples | % PDF  | Legends |
| [Max, >=-75]    | 692929    | 25.32% |         |
| [-75, >=-85)    | 777316    | 28.40% |         |
| [-85, >=-95)    | 736604    | 26.92% |         |
| [-95, >=Min)    | 529732    | 19.36% |         |
| Total           | 2736581   | 100%   |         |



|                 | 2G        |       |         |
|-----------------|-----------|-------|---------|
| Overall RxLevel | # Samples | % PDF | Legends |
| [Max, >=-75]    | 4032      | 25.87 |         |
| [-75, >=-85)    | 5173      | 33.2  |         |
| [-85, >=-95)    | 4401      | 28.24 |         |
| [-95, >=Min)    | 1977      | 12.69 |         |
| Total           | 15583     | 100   |         |

#### **TSP-BSNL**



|              | 3G        |        |         |
|--------------|-----------|--------|---------|
| Overall RSCP | # Samples | % PDF  | Legends |
| [Max, >=-70] | 56392     | 8.46%  |         |
| [-70, >=-80) | 111740    | 16.76% |         |
| [-80, >=-90) | 191300    | 28.69% |         |
| [-90, >=Min) | 307318    | 46.09% |         |
| Total        | 666750    | 100%   |         |

#### **TSP-Airtel**

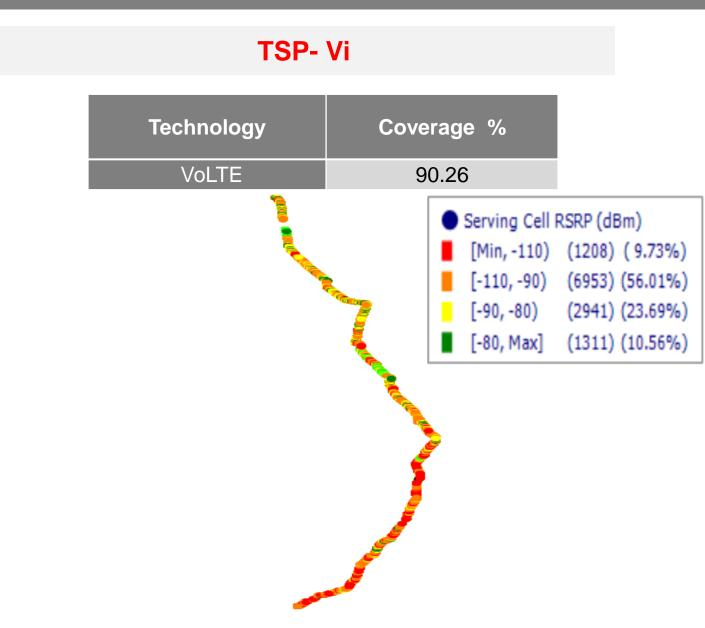
| Technology88.32 | Coverage % |
|-----------------|------------|
| VoLTE           | 88.32      |
|                 |            |

|               | VoLTE     |       |         |  |
|---------------|-----------|-------|---------|--|
| Overall RSRP  | # Samples | % PDF | Legends |  |
| [Max, >=-80]  | 350703    | 5.57  |         |  |
| [-80, >=-90)  | 938429    | 14.91 |         |  |
| [-90, >=-110) | 4268635   | 67.83 |         |  |
| [-110, >=Min) | 463927    | 11.68 |         |  |
| Total         | 6292952   | 100   |         |  |

#### **TSP- JIO**

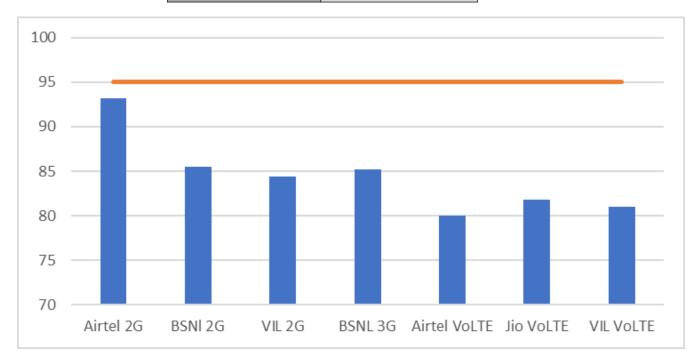
| Technology | Coverage % |
|------------|------------|
| VoLTE      | 97.25      |
|            |            |

|               | VoLTE     |       |         |  |
|---------------|-----------|-------|---------|--|
| Overall RSRP  | # Samples | % PDF | Legends |  |
| [Max, >=-80]  | 7352      | 27.7  |         |  |
| [-80, >=-90)  | 8460      | 31.9  |         |  |
| [-90, >=-110) | 9959      | 37.6  |         |  |
| [-110, >=Min) | 730       | 2.75  |         |  |
| Total         | 26501     | 100   |         |  |

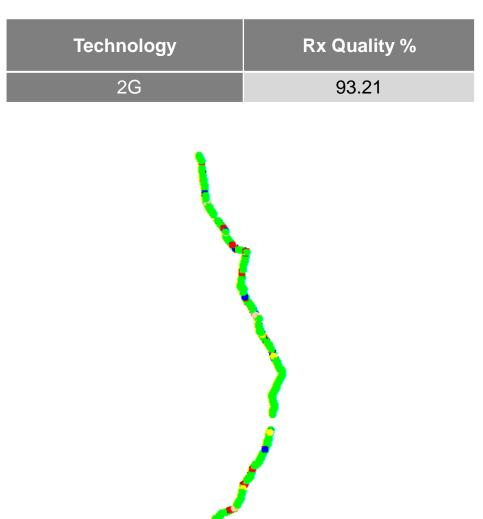


|               | VoLTE     |       |         |
|---------------|-----------|-------|---------|
| Overall RSRP  | # Samples | % PDF | Legends |
| [Max, >=-80]  | 1311      | 10.56 |         |
| [-80, >=-90)  | 2941      | 23.69 |         |
| [-90, >=-110) | 6953      | 56.01 |         |
| [-110, >=Min) | 1208      | 9.73  |         |
| Total         | 12413     | 99.99 |         |

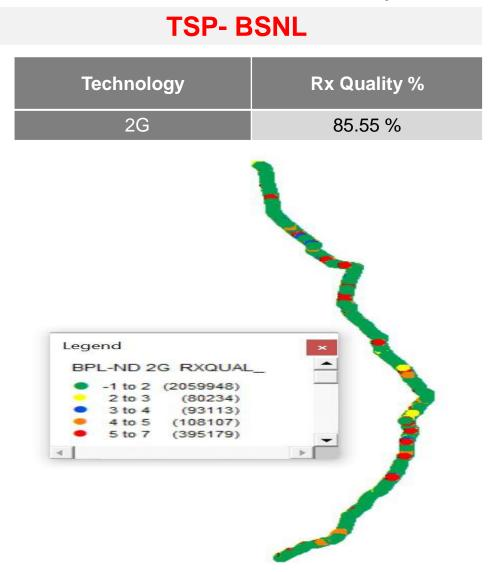
| TSP          | Rx Quality % |
|--------------|--------------|
| Airtel 2G    | 93.21        |
| BSNI 2G      | 85.55        |
| VIL 2G       | 84.36        |
| BSNL 3G      | 85.16        |
| VIL 3G       | NA           |
| Airtel VoLTE | 80.03        |
| Jio VoLTE    | 81.84        |
| VIL VoLTE    | 80.99        |



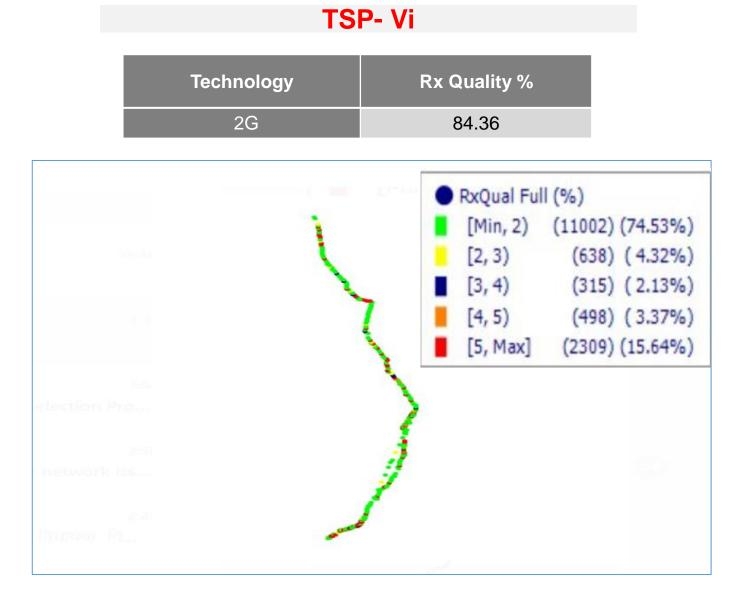
#### **TSP-Airtel**



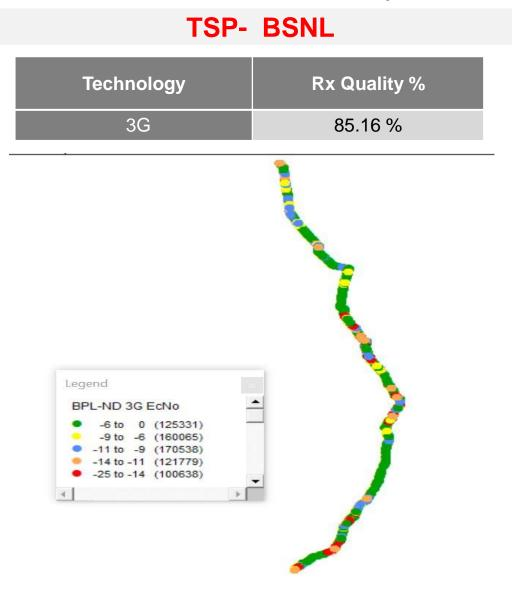
| Overall Rx Quality | # Samples | % PDF | Legends |
|--------------------|-----------|-------|---------|
| (Min, <=2)         | 2322471   | 82.36 |         |
| (2, <=3)           | 72254     | 2.56  |         |
| (3 , <=4)          | 83010     | 2.94  |         |
| (4 , <=5)          | 150775    | 5.35  |         |
| (5 , <=Max)        | 191381    | 6.79  |         |
| Total              | 2819891   | 100   |         |



| <b>Overall Rx Quality</b> | # Samples | % PDF  | Legends |
|---------------------------|-----------|--------|---------|
| (Min, <=2)                | 2059948   | 75.27% |         |
| (2, <=3)                  | 80234     | 2.93%  |         |
| (3 , <=4)                 | 93113     | 3.40%  |         |
| (4 , <=5)                 | 108107    | 3.95%  |         |
| (5 , <=Max)               | 395179    | 14.44% |         |
| Total                     | 2736581   | 100%   |         |



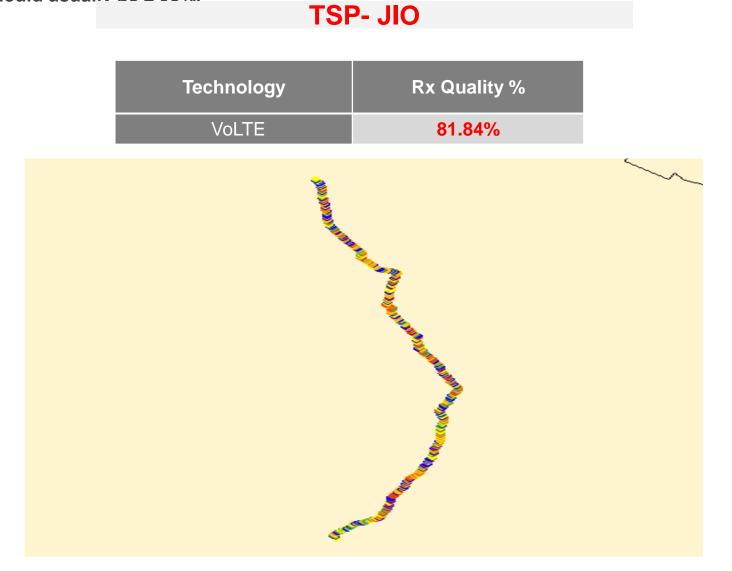
| <b>Overall Rx Quality</b> | # Samples | % PDF | Legends |
|---------------------------|-----------|-------|---------|
| (Min, <=2)                | 11002     | 74.53 |         |
| (2, <=3)                  | 638       | 4.32  |         |
| (3 , <=4)                 | 315       | 2.13  |         |
| (4 , <=5)                 | 498       | 3.37  |         |
| (5 , <=Max)               | 2309      | 15.64 |         |
| Total                     | 14762     | 99.99 |         |



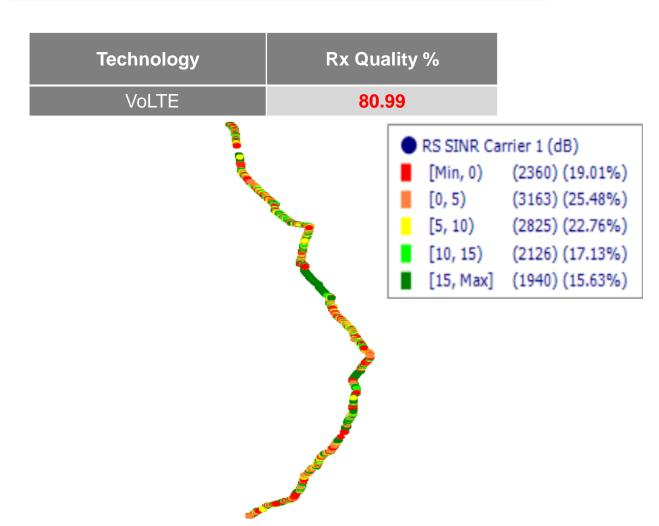
| Overall Ec/No | # Samples | % PDF  | Legends |
|---------------|-----------|--------|---------|
| (Max, <=-6)   | 125331    | 18.48% |         |
| (-6, <=-9)    | 160065    | 23.60% |         |
| (-9, <=-11)   | 170538    | 25.14% |         |
| (-11, <=-14)  | 121779    | 17.95% |         |
| (-14, <= Min) | 100638    | 14.84% |         |
| Total         | 678351    | 100%   |         |

# TechnologyRx Quality %VoLTE80.03

| Overall SINR | # Samples | % PDF | Legends |
|--------------|-----------|-------|---------|
| (Min, <=0)   | 1256645   | 19.97 |         |
| (0, <=5)     | 1619708   | 25.74 |         |
| (5, <=10)    | 2397360   | 38.10 |         |
| (10, <=15)   | 730213    | 11.60 |         |
| (15, <=Max)  | 289026    | 4.59  |         |
| Total        | 6292952   | 100   |         |



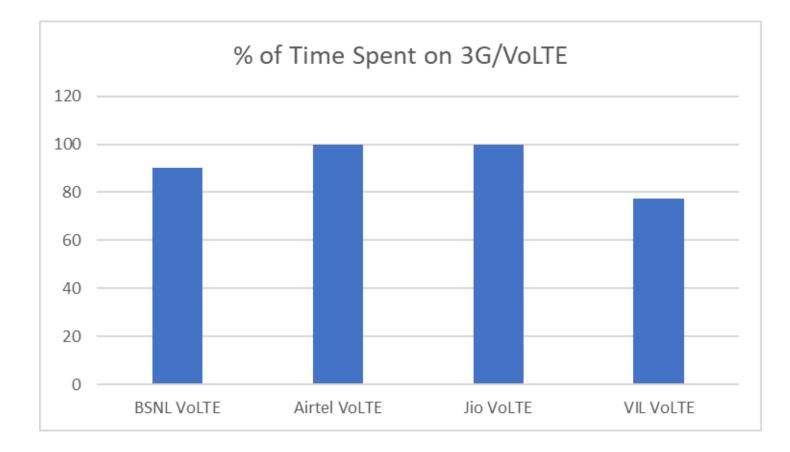
| Overall SINR | # Samples | % PDF | Legends |
|--------------|-----------|-------|---------|
| (Min, <=0)   | 4812      | 18.16 |         |
| (0, <=5)     | 6941      | 26.19 |         |
| (5, <=10)    | 6594      | 24.88 |         |
| (10, <=15)   | 4631      | 17.47 |         |
| (15, <=Max)  | 3523      | 13.29 |         |
| Total        | 26501     | 100   |         |



TSP- Vi

| Overall SINR | # Samples | % PDF | Legends |
|--------------|-----------|-------|---------|
| (Min, <=0)   | 2360      | 19.01 |         |
| (0, <=5)     | 3163      | 25.48 |         |
| (5, <=10)    | 2825      | 22.76 |         |
| (10, <=15)   | 2126      | 17.13 |         |
| (15, <=Max)  | 1940      | 15.63 |         |
| Total        | 12414     | 100   |         |

| TSP          | % of Time Spent on 3G/VoLTE |
|--------------|-----------------------------|
| BSNL 3G      | 90.41                       |
| VIL 3G       | NA                          |
| Airtel VoLTE | 100                         |
| BSNL VoLTE   | NA                          |
| Jio VoLTE    | 100                         |
| VIL VoLTE    | 77.22                       |



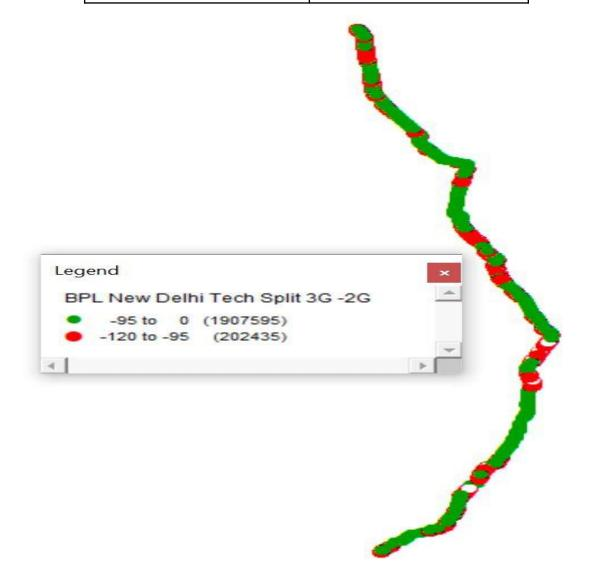
#### **TSP-Airtel**

| Technology | % of Time Spent on |
|------------|--------------------|
| 3G         |                    |
| VoLTE      | 100                |



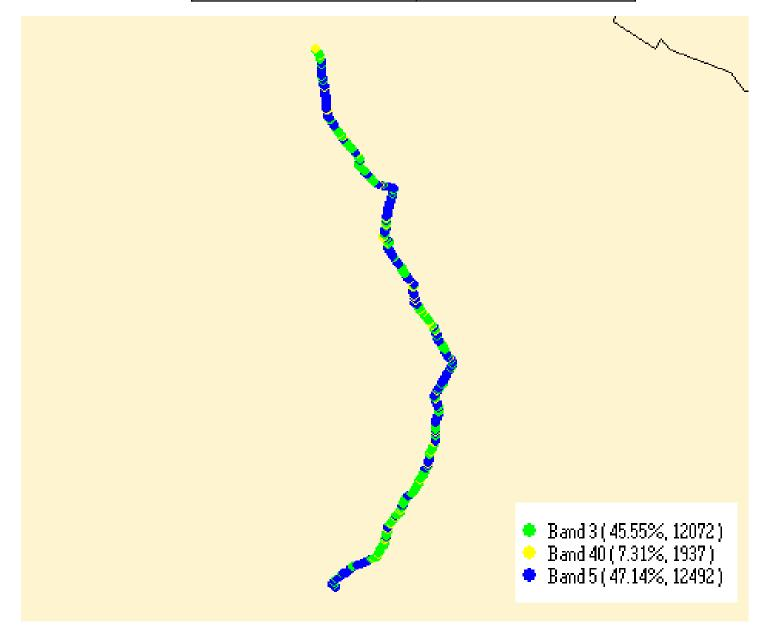
#### **TSP-BSNL**

| Technology | % of Time Spent on |
|------------|--------------------|
| 3G         | 90.41%             |
| VoLTE      | NA                 |



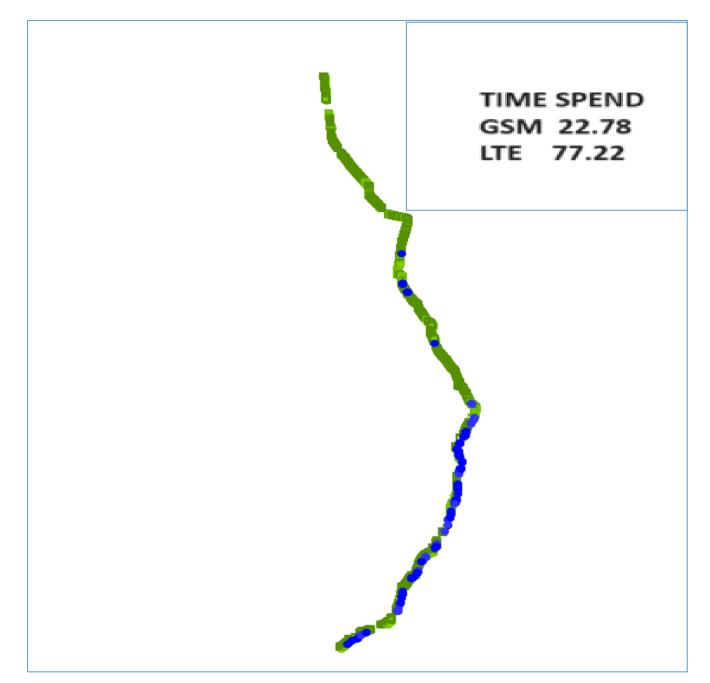
#### **TSP-**Jio

| Technology | % of Time Spent on |
|------------|--------------------|
| 3G         | NA                 |
| VoLTE      | 100%               |



#### TSP- Vi

| Technology | % of Time Spent on |
|------------|--------------------|
| 3G         | NA                 |
| VoLTE      | 77.22              |

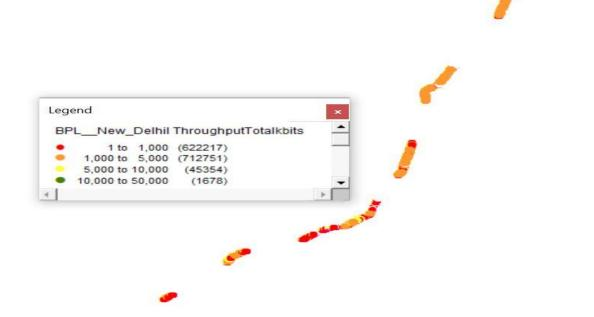


and the set

#### **TSP-BSNL**

#### Data Statistics - Dynamic data testing

| Data KPIs - Overall        | 3G       |
|----------------------------|----------|
| Download Throughput (Mbps) | 2.4 Mbps |



| DL throughput | No of Sample | %      | Legends |
|---------------|--------------|--------|---------|
| < 1 Mbps      | 622217       | 45.02% |         |
| 1-5 Mbps      | 712751       | 51.57% |         |
| 5-10 Mbps     | 45354        | 3.28%  |         |
| >10Mbps       | 1678         | 0.12%  |         |

#### **TSP-Airtel**

#### Data Statistics - Dynamic data testing

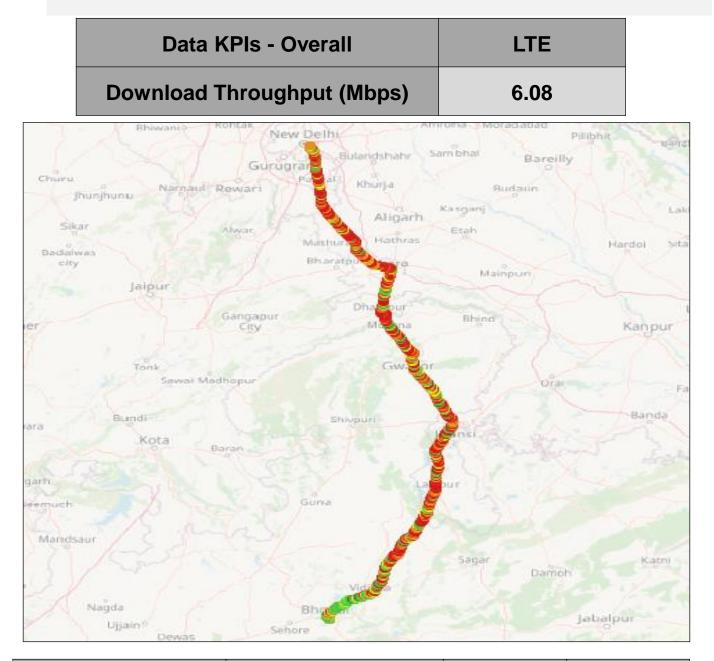
| Data KPIs - Overall        | LTE  |
|----------------------------|------|
| Download Throughput (Mbps) | 3.22 |



| DL throughput | No of Sample | %     | Legends |
|---------------|--------------|-------|---------|
| < 2Mbps       | 2204541      | 35.22 |         |
| 2-5 Mbps      | 2959690      | 47.28 |         |
| 5-10 Mbps     | 711578       | 11.37 |         |
| >10Mbps       | 383722       | 6.13  |         |

#### **TSP-Jio**

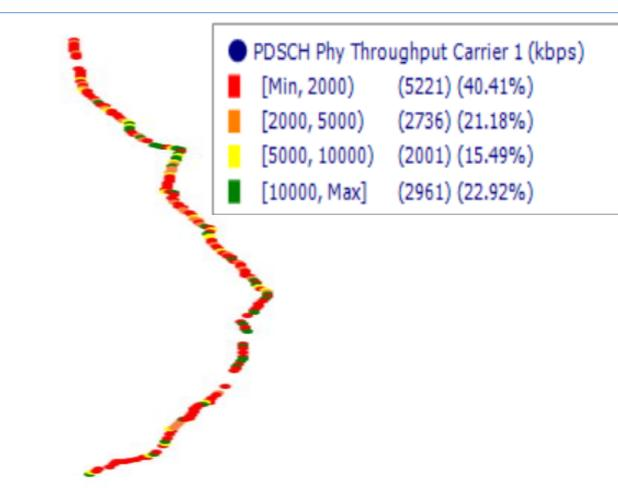
#### Data Statistics - Dynamic data testing



| DL throughput | No of Sample | %     | Legends |
|---------------|--------------|-------|---------|
| < 2Mbps       | 11762        | 50.02 |         |
| 2-5 Mbps      | 4844         | 20.60 |         |
| 5-10 Mbps     | 3380         | 14.38 |         |
| >10Mbps       | 3527         | 15.00 |         |

#### TSP- Vi

# Data Statistics - Dynamic data testingData KPIs - OverallLTEDownload Throughput (Mbps)8.13



| DL throughput | No of Sample | %     | Legends |
|---------------|--------------|-------|---------|
| < 2Mbps       | 5221         | 40.41 |         |
| 2-5 Mbps      | 2736         | 21.18 |         |
| 5-10 Mbps     | 2001         | 15.49 |         |
| >10Mbps       | 2961         | 22.92 |         |

#### **TSP- Airtel**

#### Non / poor coverage area – 41.5 Kms i.e. around 5.9 % of the route

| Sn | Patch Name              | Circle | Inter Site Distance in<br>KM | Remark ( No coverage / Poor coverage /<br>other ) |
|----|-------------------------|--------|------------------------------|---|
| 1  | Sumerbarri              | MP     | ЗКМ                          | Poor Caoverage                                    |
| 2  | Chulheta                | MP     | 3.8KM                        | Poor Caoverage                                    |
| 3  | Kachnoda                | MP     | 4.2KM                        | Poor Caoverage/Quality                            |
| 4  | Mohasa                  | MP     | 4.8KM                        | Poor Caoverage/Quality                            |
| 5  | Near Panihar<br>Station | MP     | 1.7KM                        | Poor Caoverage/Quality                            |
| 6  | Jakhlaun                | UPE    | 3.2KM                        | Poor Caoverage                                    |
| 7  | Farah                   | UPW    | 4.1 KM                       | Poor Caoverage/Quality                            |
| 8  | Chata                   | UPW    | 4.3 KM                       | Poor Caoverage                                    |
| 9  | Bhahi                   | UPW    | 3.8 Km                       | Poor Caoverage                                    |
| 10 | Near Jhansi             | UPE    | 3.6 Km                       | Poor Caoverage                                    |
| 11 | Gher                    | RAJ    | >5 Km                        | Poor Coverage/No coverage                         |

#### **TSP-BSNL**

#### Non / poor coverage area – 137 Kms i.e. around 19.57 % of the route

|    |                    |         | Inter Site<br>Distance in | Remark ( No<br>coverage / Poor |                          |
|----|--------------------|---------|---------------------------|--------------------------------|--------------------------|
| Sn | Patch Name         | Circle  | KM                        | coverage / other )             | Plan to improve coverage |
| 1  | Sukhisewaniya      | MP      |                           | No Coverage                    | New Site may be Planned  |
| 2  | Deewanganj         |         | 16                        | No Coverage                    | New Site may be Planned  |
| 3  | AgricultureColgGjb | MP      |                           | No Coverage                    | New Site may be Planned  |
| 4  | Bareth/Purwai      |         | 25                        | No Coverage                    | New Site may be Planned  |
| 5  | Mandibamora        | MP      |                           | No Coverage                    | New Site may be Planned  |
| 6  | BinaRlyStnIP       |         | 18                        | No Coverage                    | New Site may be Planned  |
| 7  | Basari             | MP      | -                         | No Coverage                    | New Site may be Planned  |
| 8  | Dhura              | UP East | 27                        | No Coverage                    | New Site may be Planned  |
| 9  | Dailwara           | UP East |                           | No Coverage                    | New Site may be Planned  |
| 10 | Bijrotha           |         | 19                        | No Coverage                    | New Site may be Planned  |
| 11 | Basai              | UP East |                           | No Coverage                    | New Site may be Planned  |
| 12 | Babina             |         | 13                        | No Coverage                    | New Site may be Planned  |
| 13 | Karari             | UP East | -                         | No Coverage                    | New Site may be Planned  |
| 14 | Chirula            | MP      | 6                         | No Coverage                    | New Site may be Planned  |
| 15 | Banchari           | Haryana |                           | No Coverage                    | New Site may be Planned  |
| 16 | Rundhi             |         | 13                        | No Coverage                    | New Site may be Planned  |
|    |                    |         |                           |                                |                          |

#### TSP-Jio

#### Non / poor coverage area – 121.5 Kms i.e. around 17.36 % of the route

| Sn | tch Name Circle in KM                            |         |          | Remark ( No coverage / Poor coverage /<br>other ) |
|----|--|---------|----------|---|
| 1  | Near Sanchi                                      | MP      | 2.5KM    | Poor coverage                                     |
|    | Gram- Barakheda,Sorai Road,Vidisha, Madhya       |         |          |   |
| 2  | Pradesh 464001                                   | MP      | 3.6KM    | Other (no drive)                                  |
| 3  | Santapur, Madhya Pradesh 464220                  | MP      | 4.9KM    | Poor coverage                                     |
| 4  | Mahagaur, Madhya Pradesh 464221                  | MP      | 4.7KM    | Poor coverage                                     |
| 5  | Hathoda,Ganj Basoda, Madhya Pradesh 464221       | MP      | 3.1KM    | Poor coverage                                     |
| 6  | Purwai, Madhya Pradesh 464240                    | MP      | 5.1KM    | Poor coverage                                     |
| 7  | Kulhar,Madhya Pradesh 464240                     | MP      | 4.6KM    | Poor coverage                                     |
| 8  | Gudawal, Madhya Pradesh 464240                   | MP      | 4.6KM    | Poor coverage                                     |
| 9  | Belai, Madhya Pradesh 470118                     | MP      | 4.3KM    | Poor coverage                                     |
| 10 | Barodiya,Bina, Madhya Pradesh 470113             | MP      | 4.8KM    | Poor coverage                                     |
| 11 | Dhaurra Hill                                     | UP-E    | 5.5KM    | Poor coverage                                     |
| 12 | Govind Sagar Dam                                 | UP-E    | 5.4KM    | Poor coverage                                     |
| 13 | Vill Kodran                                      | UP-E    | 3.8KM    | Poor coverage                                     |
| 14 | Talbehat Bypass Crossing                         | UP-E    | 5.2KM    | Poor coverage                                     |
| 15 | Bardhuwan,Madhya Pradesh 473995                  | MP      | 3.0KM    | Poor coverage                                     |
| 16 | Babina Railway Station                           | UP-E    | 3.4KM    | Poor coverage                                     |
| 17 | AC Loco Shed                                     | UP-E    | 4.8KM    | Poor coverage                                     |
| 18 | Pulia No.9                                       | UP-E    | 1.4KM    | Poor coverage                                     |
| 19 | Simardha   | UP-E    | 4.6KM    | Poor coverage                                     |
| 10 |  | 01 2    | 1.01(11) |   |
| 20 | NEAR Bamrol, Madhya Pradesh 475685               | MP      | 4.2KM    | Poor coverage                                     |
| 21 | Gwalior Route Railway Tunnel                     | MP      | 6.6KM    | No coverage                                       |
|    | Nagor Bypass Bridge Gwalior S Byp,Badori,        |         | 0.01411  | into covolago                                     |
| 22 | Madhya Pradesh 475001                            | MP      | 2.2KM    | Poor coverage                                     |
| 23 | Piprai, Madhya Pradesh 476001                    | MP      | 3.5KM    | Poor coverage                                     |
| 24 | Gher, Dhaulpur                                   | RJ      | 5.2KM    | Poor coverage                                     |
| 25 | Gher, Dhaulpur                                   | RJ      | 5.2KM    | Poor coverage                                     |
| 26 | Doon Ka Pura, Dhaulpur                           | RJ      | 4.6KM    | Poor coverage                                     |
| 27 | Ladampur, Dhaulpur                               | RJ      | 3.8KM    | Poor coverage                                     |
| 28 | Baghcholi Khar, Dhaulpur                         | RJ      | 3.2KM    | Poor coverage                                     |
| 29 | Near Agra cant                                   | UP-W    | 0.2KM    | Poor coverage                                     |
| 30 | Near Runakta                                     | UP-W    | 1.1KM    | Poor coverage                                     |
| 31 | Near Vrindavan Road Station, Mathura 281001      | UP-W    | 0.7KM    | Poor coverage                                     |
| 32 | Near Chhata Railway Station, Mathura 281401      | UP-W    | 0.8KM    | Poor coverage                                     |
| 33 | Near Bhulwana Hodal(Haryana) 121106              | Haryana | 0.9KM    | Poor coverage                                     |
| 34 | Near Sholaka, Hodal(Haryana) 121106              | Haryana | 1.6KM    | Poor coverage                                     |
| 35 | Piyala(Haryana) 121004                           | Haryana | 1.5KM    | Poor coverage                                     |
| 36 | Piyala(Haryana) 121004                           | Haryana | 1.5KM    | Poor coverage                                     |
| 37 | ICL Palwal Hind Terminal Pvt Ltd(Haryana) 121102 | Haryana | 1.1KM    | Poor coverage                                     |

#### Coverage status

#### TSP- Vi

#### Non / poor coverage area list- 125.9 Kms i.e. 17.98% of the route

|    |                                   |        | Inter<br>Site<br>Distanc | Remark ( No coverage / Poor |
|----|-----------------------------------|--------|--------------------------|-----------------------------|
| Sn | Patch Name                        | Circle | e in KM                  | coverage / other )          |
| 1  | Sukhi Sewaniya                    | MPC    | 8                        | Hilly Terrain               |
| 2  | Dob To Balampur                   | MPC    | 6                        | Hilly Terrain               |
| 3  | Balampur to<br>Deewanganj         | MPC    | 4                        | Hilly Terrain               |
| 4  | Salamatpur to Sanchi              | MPC    | 7.5                      | Hilly Terrain               |
| 5  | Sanchi To Vidisha                 | MPC    | 7                        | Open Area                   |
| 6  | Vidisha To Gulabganj              | MPC    | 17                       | Open Area                   |
| 7  | Gulabganj to pawai                | MPC    | 8                        | Open Area                   |
| 8  | Ganjbasoda to Bhagarru            | MPC    | 7.5                      | Open Area                   |
| 9  | Bhagarru to Kulhar                | MPC    | 8.8                      | Open Area                   |
| 10 | Kulhar to Gudawal                 | MPC    | 7.5                      | Open Area                   |
| 11 | Mandi Bamora to<br>Padariya       | MPC    | 10.7                     | Open Area                   |
| 12 | Bina to Bhangarh                  | MPC    | 15                       | Open Area                   |
| 13 | Chambal Bridge                    | MPC    | 5                        | Hilly Terrain               |
| 14 | Choundha toll Plaza to<br>Nurabad | MPC    | 9.5                      | Open Area                   |
| 15 | Banmore to Rayaru                 | MPC    | 4.4                      | Open Area                   |

#### **TSP-Airtel**

#### Plan to improve the converge in this route

| Sn | Patch Name              | Circle | Inter Site<br>Distance in KM | Remark ( No coverage / Poor<br>coverage / other ) | Improvement Plan   |
|----|-------------------------|--------|------------------------------|---|--|
| 1  | Sumerbarri              | MP     | ЗКМ                          | Poor Caoverage                                    | Optimization   |
| 2  | Chulheta                | MP     | 3.8KM                        | Poor Caoverage                                    | Optimization   |
| 3  | Kachnoda                | MP     | 4.2KM                        | Poor Caoverage/Quality                            | New Site Plan  |
| 4  | Mohasa                  | MP     | 4.8KM                        | Poor Caoverage/Quality                            | New BTS Required   |
| 5  | Near Panihar<br>Station | MP     | 1.7KM                        | Poor Caoverage/Quality                            | Optimization   |
| 6  | Jakhlaun                | UPE    | 3.2KM                        | Poor Caoverage                                    | Optimization   |
| 7  | Farah                   | UPW    | 4.1 KM                       | Poor Caoverage/Quality                            | New Site Plan  |
| 8  | Chata                   | UPW    | 4.3 KM                       | Poor Caoverage                                    | New BTS Required   |
| 9  | Bhahi                   | UPW    | 3.8 Km                       | Poor Caoverage                                    | New BTS Required   |
| 10 | Near Jhansi             | UPE    | 3.6 Km                       | Poor Caoverage                                    | New Site Plan  |
| 11 | Gher                    | RAJ    | >5 Km                        | Poor Caoverage/No coverage                        | ISD >5 KM high amsl variation<br>and vegetation area BTS<br>Required |

#### TSP-Jio

#### Plan to improve the converge in this route

| S No | Location name  | Circle  | ACTION           |
|------|--|---------|------------------|
| 1    | Near Sanchi  | MP      | New site require |
| 2    | Gram- Barakheda,Sorai Road,Vidisha, Madhya Pradesh 464001        | MP      | Handset Issue    |
| 3    | Santapur, Madhya Pradesh 464220                                  | MP      | Optimization     |
| 4    | Mahagaur, Madhya Pradesh 464221                                  | MP      | New site require |
| 5    | Hathoda,Ganj Basoda, Madhya Pradesh 464221                       | MP      | Optimization     |
| 6    | Purwai, Madhya Pradesh 464240                                    | MP      | Optimization     |
| 7    | Kulhar,Madhya Pradesh 464240                                     | MP      | Optimization     |
| 8    | Gudawal, Madhya Pradesh 464240                                   | MP      | Optimization     |
| 9    | Belai, Madhya Pradesh 470118                                     | MP      | Optimization     |
| 10   | Barodiya,Bina, Madhya Pradesh 470113                             | MP      | New site require |
| 11   | Dhaurra Hill   | UP-E    | Optimization     |
| 12   | Govind Sagar Dam   | UP-E    | Optimization     |
| 13   | Vill Kodran  | UP-E    | Optimization     |
| 14   | Talbehat Bypass Crossing   | UP-E    | Optimization     |
| 15   | Bardhuwan, Madhya Pradesh 473995                                 | MP      | Optimization     |
| 16   | Babina Railway Station   | UP-E    | New site require |
| 17   | AC Loco Shed   | UP-E    | New site require |
| 18   | Pulia No.9   | UP-E    | Optimization     |
| 19   | Simardha   | UP-E    | New site require |
| 20   | NEAR Bamrol, Madhya Pradesh 475685                               | MP      | Optimization     |
| 21   | Gwalior Route Railway Tunnel                                     | MP      | New site require |
| 22   | Nagor Bypass Bridge Gwalior S Byp, Badori, Madhya Pradesh 475001 | MP      | Optimization     |
| 23   | Piprai, Madhya Pradesh 476001                                    | MP      | New site require |
| 24   | Gher, Dhaulpur   | RJ      | Optimization     |
| 25   | Gher, Dhaulpur   | RJ      | New site require |
| 26   | Doon Ka Pura, Dhaulpur   | RJ      | New site require |
| 27   | Ladampur, Dhaulpur   | RJ      | Optimization     |
| 28   | Baghcholi Khar, Dhaulpur   | RJ      | Optimization     |
| 29   | Near Agra cant   | UP-W    | Optimization     |
| 30   | Near Runakta   | UP-W    | Optimization     |
| 31   | Near Vrindavan Road Station, Mathura 281001                      | UP-W    | Optimization     |
| 32   | Near Chhata Railway Station, Mathura 281401                      | UP-W    | Optimization     |
| 33   | Near Bhulwana Hodal(Haryana) 121106                              | Haryana | Optimization     |
| 34   | Near Sholaka, Hodal(Haryana) 121106                              | Haryana | Optimization     |
| 35   | Piyala(Haryana) 121004   | Haryana | Optimization     |
| 36   | Piyala(Haryana) 121004   | Haryana | Optimization     |
| 37   | ICL Palwal Hind Terminal Pvt Ltd(Haryana) 121102                 | Haryana | Optimization     |

#### **Coverage status**

#### TSP- Vi

#### Plan to improve the converge in this route

| Sn | Patch Name        | Circle | Inter Site<br>Distance in<br>KM | Remark ( No<br>coverage / Poor<br>coverage / other ) |
|----|-------------------|--------|---------------------------------|--|
| 1  | Sanchi To Vidisha | MPC    | 7                               | Optimization<br>Planned                              |
| 2  | Chambal Bridge    | MPC    | 5                               | Optimization<br>Planned                              |
| 3  | Banmore to Rayaru | MPC    | 4.4                             | Optimization<br>Planned                              |