

Operator Assisted Drive Test Report Deoghar-Dumka-Jamtara, Jharkhand November, 2023 (RO, Kolkata)

Key Performance Indicators (KPIs):

The following TSPs could not meet the KPIs benchmark as stated below—

AIRTEL- Rx Quality in 2G & 4G (SINR) network.

BSNL-Drop Call Rate in 2G & 3G network, Block Call Rate in 2G & 3G network, Call Setup Success Rate in 2G & 3G network, Handover Success Rate in 2G & 3G network, Rx Quality in 3G network.

RJIO-Rx Quality in 4G (SINR) network.

It is observed that 2G & 4G coverage of VIL and 3G coverage of BSNL on some portions of the OADT routes are inadequate.

The Operator Assisted Drive Test has been carried out by Regional Office, Kolkata with the help of Service Providers in Deoghar-Dumka-Jamtara and surrounding areas including National Highways (114A, 133) on 1st November 2023 and 2nd November 2023 from 08.30 AM to 08.30 PM. The drive test covered drive route of 673 KMs (approx) over a period of 2 days. Approximately 494+ calls were made for each of the 7 networks: three 2G networks, one 3G network and three 4G networks covering four TSPs.

Voice Summarv

Data Summary

Overview

Deoghar is a major city in Jharkhand, India. The city is administrative headquarter of Deoghar District which comes under Santhal Parganas division of Jharkhand. It is the fifth largest city in Jharkhand and also known as the cultural capital of Jharkhand. **Dumka**, the headquarters of the Dumka district and Santhal Pargana region, is a city in the state of Jharkhand, India.

Jamtara is a city and a notified area in the Jamtara Sadar subdivision of the Jamtara district in the Indian state of Jharkhand.

The test results obtained from these drive tests were utilized to assess the network quality for Voice and Data services in terms of:

Voice: Coverage, Quality, Call Setup Success Rate, Drop Call Rate and Block Call Rate.

Data: Download Throughputs and Data File Success Rate.

Voice Tests: Calls were made for 90 secs duration with wait time of 5 secs between call in all technologies. Three 2G networks, one 3G network, Three 4G networks covering 4 unique TSPs were tested.

Data Tests: Dynamic Data Service Testing was performed along same route in all technologies. 500 KB file for 2G, 20MB file for 3G and 40MB file for 4G were downloaded from FTTP server in TSP's own server. Static Data Service Testing was also performed. Three 2G (Lock Mode) networks, one 3G (Lock Mode) network, Three LTE (Lock Mode) networks covering 4 unique TSPs were tested.

Service	Static Data Service Testing- Specifications
Download	2G (Locked) - 500KB, 3G (Locked) - 20 MB, 4G (Locked) - 40 MB
Upload	2G (Locked) - 100KB, 3G (Locked) - 5 MB, 4G (Locked) - 10 MB
Web Browsing	3 links of e/m commerce website www.amazon.in, www.flipkart.com and Paytm.com
Video Steaming	130 secs Clip
Latency	32 Bytes on www.google.com

Technology/ TSP	AIRTEL	BSNL	RJIO	VODAFONE-IDEA
2G	YES	YES	NO	YES
3G	NO	YES	NO	NO
4G	YES	NO	YES	YES
TOOL USED	TEMS	NIMO	X-CAL	TEMS

Overview Details Page 2 of 26

Overview

Voice & Dynamic Data Test Drive Route



Drive Routes:Deoghar-Dumka-Jamtara

DAY-1—Deoghar Junction-Kabilaspur-Tiurnagar-Ghormara High School-Taljhari Gram Panchayat-Jharmundi-Asanthar-Jama Police Station-Murmala-Dumka Railway Station-Dudhani-Doman Pahari-Nischintpur Primary School-Golbandha-Hathiapathar-Naoasar-Fatehpur Police Station, Jamtara-Chaukunda-Jaridih-Bagdaha Hattola-Paljori-Jamtara Busstand-Sarita Seva Hospital, Jamtara-Mahespur-Bariarpur-Narayanpur Block office-Murlipahari-Gandey Block Office-Maheshmunda-Giridih Bus Stand-Sonbad-Bengabad-Coapuadih Post Office-Pathaljora Panchayat Bhaban-Govt. Primery Health Center, Burhai-AllMS, Devipur, Deoghar.

DAY-2—Deoghar Bus Stand-Dahijor Post office- Chopa More-Mohanpur-Panchayat Sachivalaya Office, Kordaha-Jamunia-Saraiyahat Police Station-Markunda-Hansdiha-Pareyahat-Bargachhahariymari Primary Health Center-DTO office Godda-Sunderpahari-Salpathra-Post office Amrapara-Gopikandar Police Station-Kathikundu Police Station, Dumka-Bhurkunda-Palajori-Sarath Police Station-Sarawan-Deoghar Airport.

Data Service Test- Static Locations

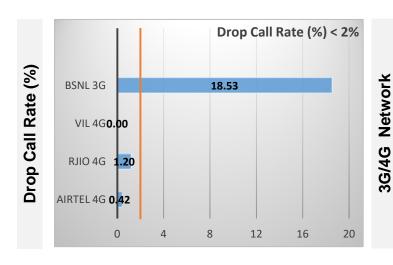
Static Locations
Deoghar Railway Station
Deoghar Bus Stand

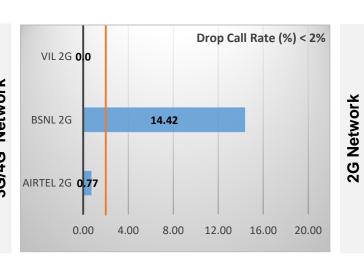
Overview Details Page 3 of 26

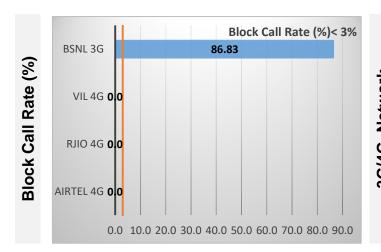
Voice Calls

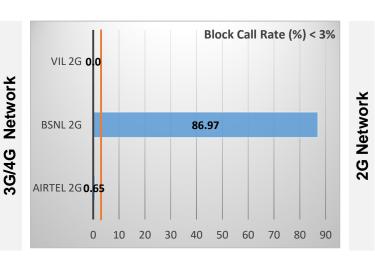
Key Observations

QoS compliance of the TSPs for Voice across technologies 2G/3G/4G-VoLTE:









VDI-	2 G			3G	4G-VolTE		
KPIs	AIRTEL	BSNL	VIL	BSNL	AIRTEL	RJIO	VIL
Drop Call Rate %	0.77	14.42	0.0	18.53	0.42	1.20	0.0
Block Call Rate %	0.65	86.97	0.0	86.83	0.0	0.0	0.0

- a) All TSPs have met the 2% QOS benchmark of Drop Call Rate (DCR%) except BSNL (2G & 3G) network.
- b) All TSPs have met the 3% QOS benchmark of Block Call Rate (BCR%) except BSNL (2G & 3G) network.

Voice Summary Page 4 of 26

Voice Calls

Coverage

a) Percentage of coverage samples for 2G ≥ -85 dBm.

	2G			
TSPs	AIRTEL	BSNL	VIL	
Coverage %	63.02	86.72	68.51	

b) Percentage of coverage samples for 3G ≥ -90 dBm & 4G ≥ -110 dBm.

	3G	4G				
TSPs	BSNL	AIRTEL	RJIO	VIL		
Coverage	58.04	96.70	96.66	92.61		

Summary

City Level Summary- Voice

Voice Call	2G				
Voice Call	AIRTEL	BSNL	VIL		
Call Attempt	771.0	3086.0	190.0		
Blocked Call Rate (%)	0.65	86.97	0.0		
CSSR% (Accessibility)	98.60	13.03	100		
Drop Call Rate (%)	0.77	14.42	0.0		
Mobility HOSR (%)	98.32	82.22	96.15		
Rx Quality (%)	91.99	97.26	98.67		

Vaina Call				
Voice Call	BSNL 3G	AIRTEL 4G	RJIO 4G	VIL 4G
Call Attempt	3113.0	704.0	666.0	141.0
Blocked Call Rate (%)	86.83	0.0	0.0	0.0
CSSR% (Accessibility)	13.17	99.71	100	100
Drop Call Rate (%)	18.53	0.42	1.20	0.0
Mobility HOSR (%)	80.80	96.70	99.11	100
Rx Quality (%)	87.04	69.23	87.56	99.47

Voice Summary Page 6 of 26

Summary-Data Services Dynamic

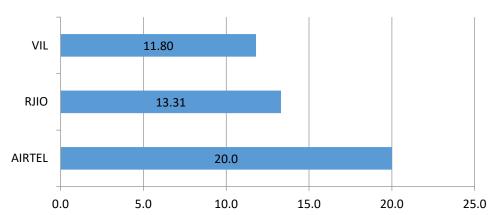
Key Observations

Dynamic Data was tested for 673 Kms. Download Throughput was tested.

Data Download Performance (Average Throughput in Mbps) - Dynamic Data Testing

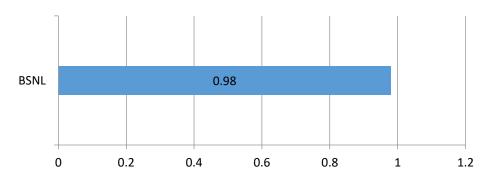
4G Network:





3G Network:

3G-Dynamic Download Average Throuhput (Mbps)



Data Summary Page 7 of 26

Summary-Data Services Static

City Level Summary-

Average Date Comises Statio	2G				
Average Data Services Static	AIRTEL	BSNL	VIL		
Download Throughput (kbps)	126.20	55.45	116.50		
Upload Throughput (kbps)	23.41	***	65.10		
Web Browsing Delay (sec)	25.20	161.0	12.0		
Latency (msec)	437.5	530	149.50		

Average Data Services Static	3G/ 4G					
Therage Data Scrinces states	BSNL 3G	AIRTEL 4G	RJIO 4G	VIL 4G		
Download throughput in Mbps	5.76	56.03	26.14	23.0		
Upload Throughput in Mbps	***	8.86	7.64	9.40		
Video streaming delay (secs)	16.0	1.30	0.10	4.0		
Web Browsing Delay (secs)	38.50	4.0	1.88	3.0		
Latency (msec)	522.5	80	73	93.5		

^{***} TSP did not submit data

Summary-Data Services Static

Location Level Summary-

	2G				
Location:-Deoghar Railway Station	AIRTEL	BSNL	VIL		
Download Throughput (kbps)	151.0	54.42	103.0		
Upload Throughput (kbps)	26.09	***	48.20		
Web Browsing Delay (sec)	44.0	181.0	13.0		
Latency (msec)	570	520	155		

	3G/4G				
Location:-Deoghar Railway Station	BSNL 3G	AIRTEL 4G	RJIO 4G	VIL 4G	
Download throughput in Mbps	4.58	15.07	14.35	23.50	
Upload Throughput in Mbps	***	10.55	7.34	9.30	
Video streaming delay (secs)	14 .0	1.40	0.11	3.0	
Web Browsing Delay (secs)	40.0	5.0	1.94	4.0	
Latency (msec)	510	78	74	93	

Location:- Deoghar Bus Stand	2G		
	AIRTEL	BSNL	VIL
Download throughput in (kbps)	101.40	56.49	130.0
Upload Throughput in (kbps)	20.73	***	82.0
Web Browsing Delay (secs)	6.40	141 .0	11.0
Latency (msec)	305	540	144

Location, Docabou Bus Stand	4G			
Location:- Deoghar Bus Stand	BSNL 3G	AIRTEL 4G	RJIO 4G	VIL 4G
Download throughput in (mbps)	6.95	56.03	37.94	22.50
Upload Throughput in (mbps)	***	8.86	7.94	9.50
Video streaming delay (secs)	18 .0	1.30	0.09	5.0
Web Browsing Delay (secs)	37.0	4.0	1.82	2.0
Latency (msec)	535	80	72	94

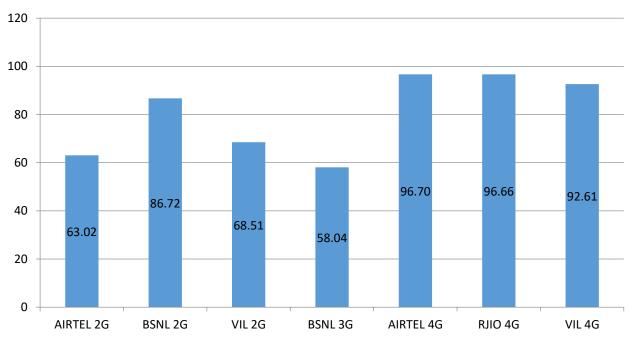
^{***} TSP did not submit data

Static Data Summary Page 9 of 26

RF Coverage relates to the geographical footprint within the system that has sufficient RF signal strength to provide for a call session. The Coverage rate is calculated on the basis of % of samples in which the Rx level \geq -85 dBm, RSCP is \geq -90 dBm & RSRP \geq -110dBm. The details are as follows.

TSP	Coverage Rate %
AIRTEL 2G	63.02
BSNL 2G	86.72
VIL 2G	68.51
BSNL 3G	58.04
AIRTEL 4G	96.70
RJIO 4G	96.66
VIL 4G	92.61

Coverage Rate %

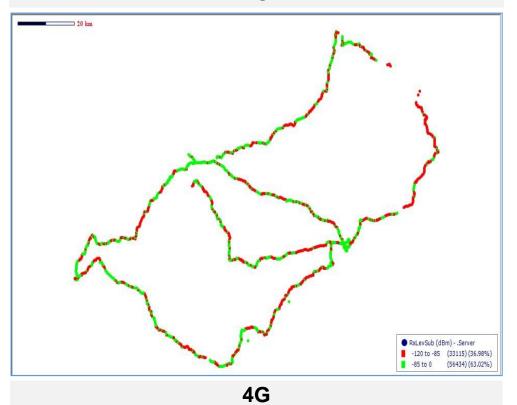


Note- Coverage is the percentage of samples having signal strength more than the threshold value (2G >= -85 dbm, 3G>= -90 dbm and 4G >= -110 dbm). However, these samples are only for the portion of the OADT routes where TSPs have coverage i.e 'no coverage' routes have been excluded.

AIRTEL

Technology	Coverage Rate %
2G	63.02
4G	96.70





Overall Rx Level	Sample %
[Max >=-75]	34.60
[-75 >=-85)	28.50
[-85 >=-95)	27.50
[-95 >=Min)	9.50
Total	100

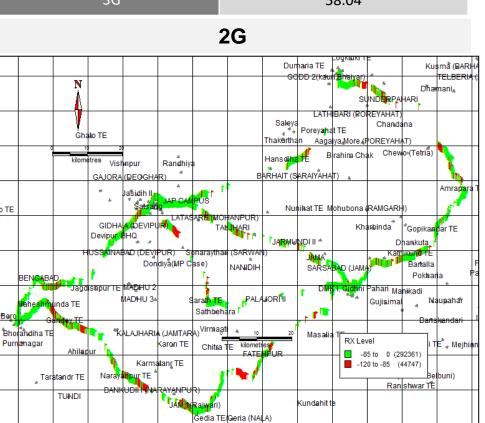


Overall RSRP	Sample %
[Max >=-80]	21.0
[-80 >=-90)	34.0
[-90 >=-110)	41.80
[-110 >=Min)	3.20
Total	100

Coverage Details Page 11 of 26

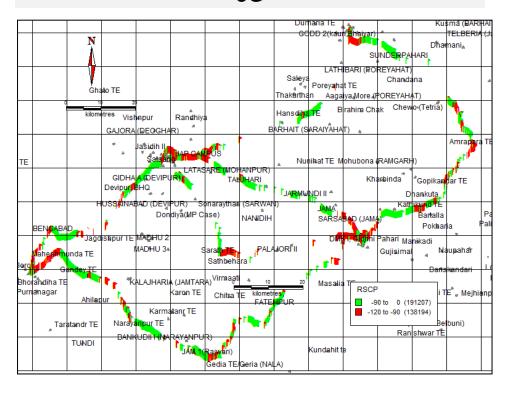
BSNL

Technology	Coverage Rate %	
2G	86.72	
3G	58.04	



Overall RxLevel	Sample %
[Max >=-75]	0.91
[-75 >=-85)	85.82
[-85 >=-95)	1.34
[-95 >=Min)	11.94
Total	100

3**G**



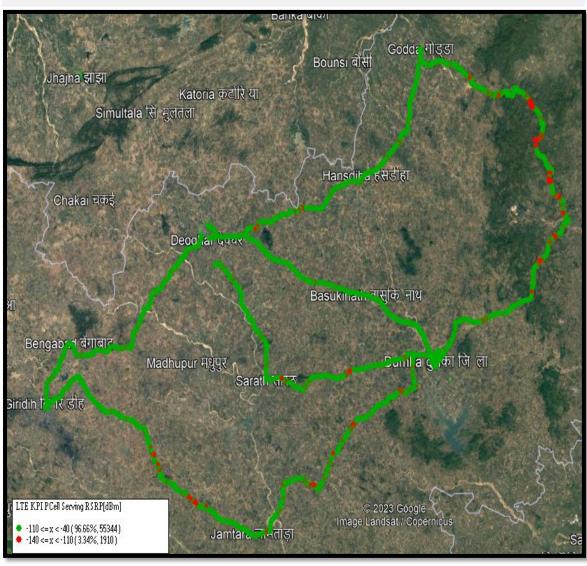
Overall RSCP	Sample %
[Max >=-70]	3.40
[-70 >=-80)	4.56
[-80 >=-90)	50.09
[-90 >=Min)	41.95
Total	100

Coverage Details Page 12 of 26

RJIO

Technology	Coverage Rate %
4G	96.66

4G



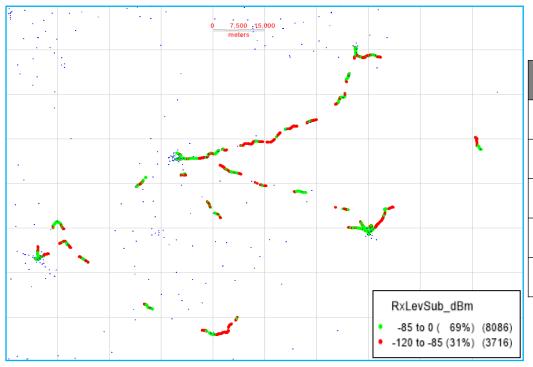
Overall RSRP	Sample %
[Max >=-80]	30.20
[-80 >=-90)	26.54
[-90>=-110)	39.93
[-110 >=Min)	3.34
Total	100

Coverage Details Page 13 of 26

VIL

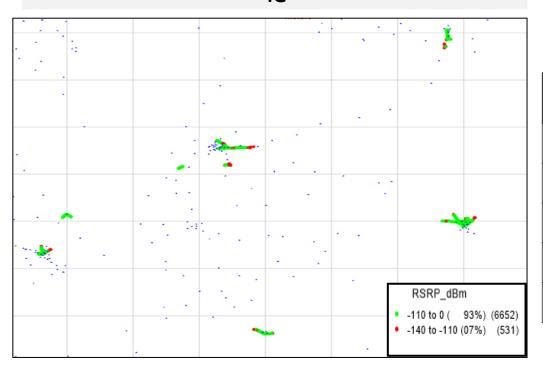
Technology	Coverage Rate %
2G	68.51
4G	92.61

2G



Overall RxLevel	Sample %
[Max >=-75]	38.97
[-75 >=-85)	29.55
[-85 >=-95)	22.14
[-95 =Min)	9.35
Total	100

4G



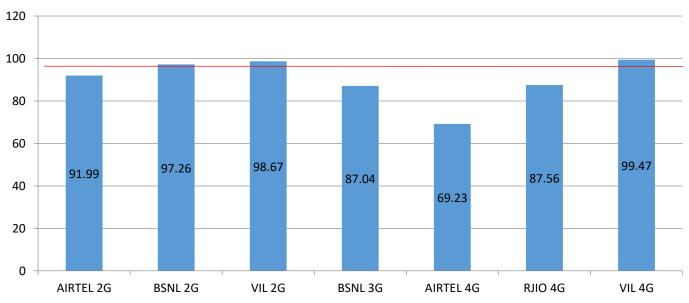
Overall RSRP	Sample %
[Max >=-80]	6.99
[-80 >=-90)	22.48
[-90>=-110)	63.14
[-110 >=Min)	7.39
Total	100

Coverage Details Page 14 of 26

For measuring voice quality, as per the QoS norms, Rx Quality<=5 for GSM, Ec/No >=-14 dBm for 3G and SINR >0 in case of VoLTE is considered to be good, where as quality beyond this benchmark is considered to be bad. The benchmark should usually be $\geq 95\%$.

TSP	Rx Quality %
AIRTEL 2G	91.99
BSNL 2G	97.26
VIL 2G	98.67
BSNL 3G	87.04
AIRTEL 4G	69.23
RJIO 4G	87.56
VIL 4G	99.47

Rx Quality %

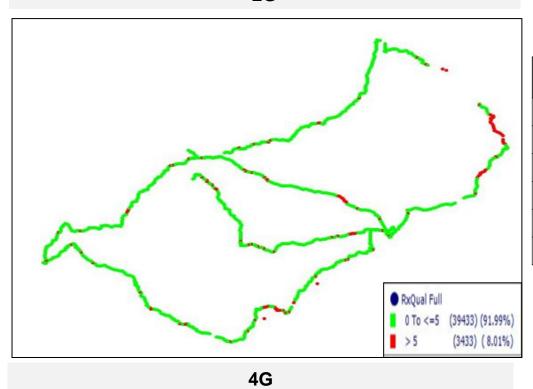


Quality Details Page 15 of 26

AIRTEL

Technology	Rx Quality %
2G	91.99
4G	69.23

2G



Overall Rx Quality	Sample %
(Min <=2)	54.9
(2 <=3)	11.6
(3 <=4)	12.4
(4 <=5)	13.1
(5 <=Max)	8.0
Total	100%

RS SINR Carrier 1 (dB) Min to 0 (11025) (30.12%) 0 to 30 (25574) (69.88%)

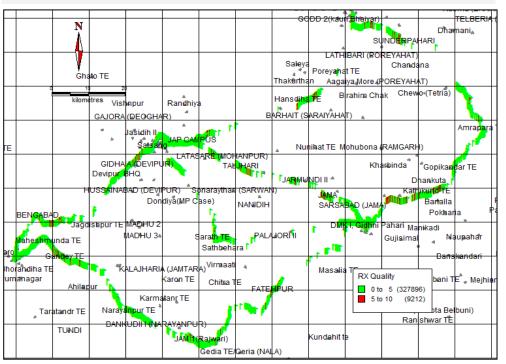
Overall SINR	Sample %
(Min <=0)	30.1
(0 <=5)	25.5
(5 <=10)	19.5
(10 <=15)	12.7
(15 <=Max)	12.2
Total	100%

Quality Details Page 16 of 26

BSNL

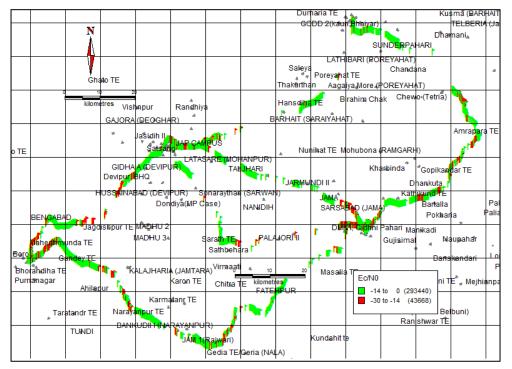
Technology	Rx Quality %
2G	97.26
3G	87.04





Overall Rx Quality	Sample %
(Min <=2)	0.09
(2 <= 3)	0.32
(3 <=4)	1.04
(4 <=5)	6.82
(5 <=Max)	88.99
(>5 samples)	2.73
Total	100

3	G
_	_



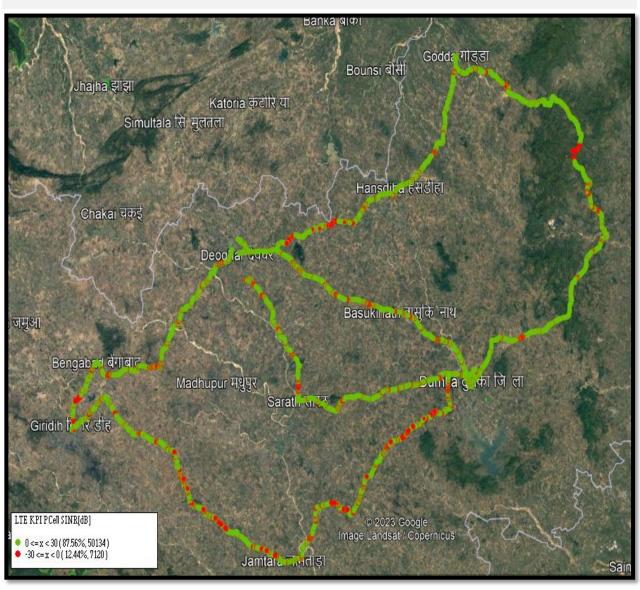
Overall EcNo	Sample %
(Max <=-6)	0.29
(-6 <=-9)	2.97
(-9 <=-11)	26.4
(-11 <=-14)	57.38
(-14 <= Min)	12.95
Total	100

Quality Details Page 17 of 26

RJIO

Technology	Rx Quality %
4G	87.56

4G



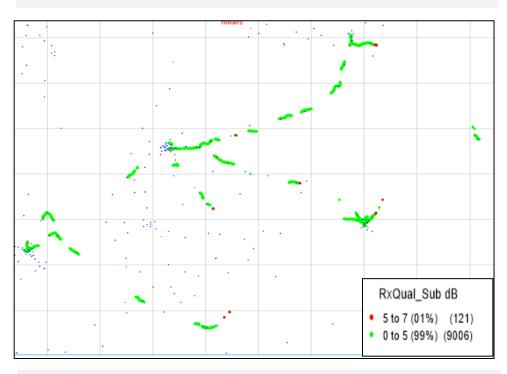
Overall SINR	Sample %
(Min <=0)	12.44
(0 <=5)	19.34
(5 <=10)	25.82
(10 <=15)	23.01
(15 <=Max)	19.39
Total	100

Quality Details Page 18 of 26

VIL

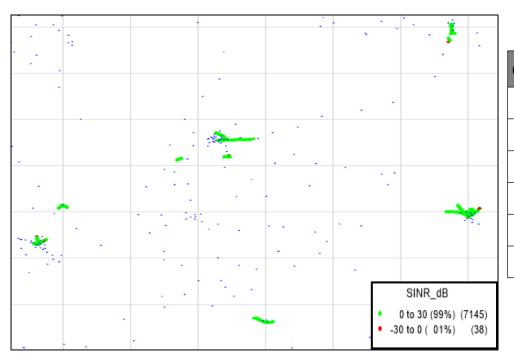
Technology	Rx Quality %
2G	98.67
4G	99.47

2G



Overall Rx Quality	Sample %
(Min <=2)	90.91
(2 <= 3)	3.19
(3 <=4)	3.30
(4 <=5)	1.28
(5 <=Max)	1.33
Total	100

4G



Overall SINR	Sample %
(Min <=0)	0.53
(0 <=5)	5.08
(5 <= 10)	21.13
(10 <=15)	22.40
(15 <=Max)	50.86
Total	100

Quality Details Page 19 of 26

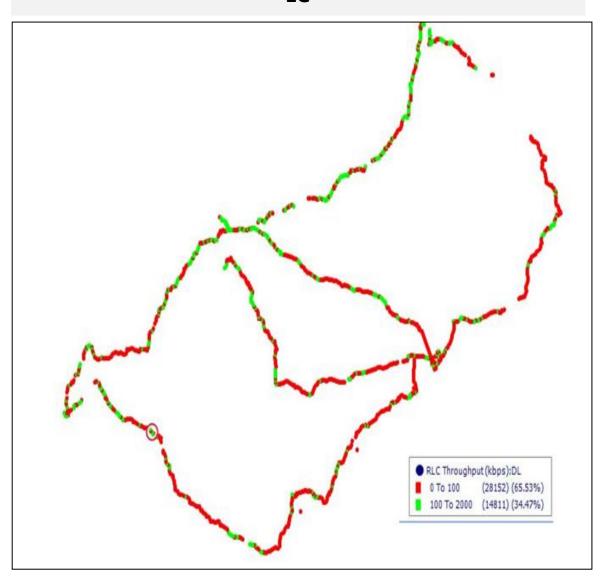
IV. Dynamic Data Test- 2G DL Details

AIRTEL

Dynamic Data Testing Complete 673 Kms

Data KPIs - Overall	2G
Average Download Throughput (Kbps)	89.60

2G



AVG. DOWNLOAD SPEED (Kbps)	89.60
% FILE TRANSFER COMPLETE	98.13
DL throughput	Sample %
0 to 50 Kbps	52.70
50 to 100 Kbps	12.68
100 to 200 Kbps	17.62
200 to 300 Kbps	16.60
>300 Kbps	0.39
Total	100

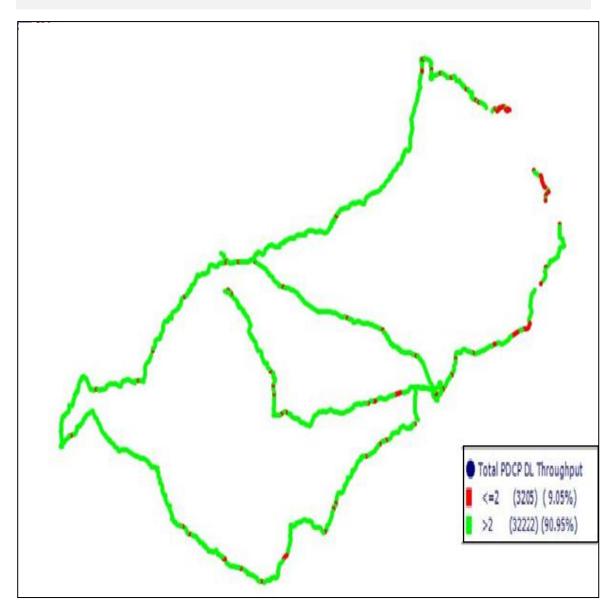
IV. Dynamic Data Test- 4G DL Details

AIRTEL

Dynamic Data Testing Complete 673 Kms

Data KPIs - Overall	4G
Average Download Throughput (Mbps)	20.0

4G



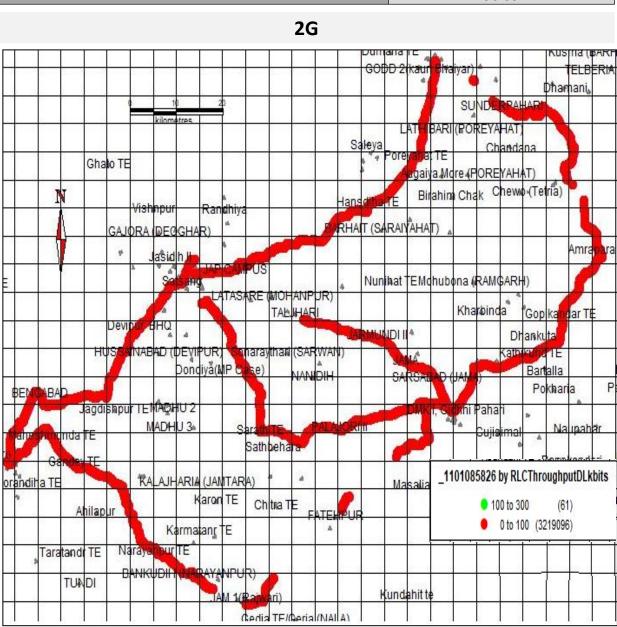
AVG. DOWNLOAD SPEED (Mbps)	20.0
% FILE TRANSFER COMPLETE	96.0
DL throughput	Sample %
0 to 1 Mbps	8.42
1 to 2 Mbps	0.62
2 to 5 Mbps	1.34
5 to 10 Mbps	1.83
>10 Mbps	87.79
Total	100

IV. Dynamic Data Test- 2G DL Details

BSNL

Dynamic Data Testing Complete 673 Kms

Data KPIs - Overall	2G
Average Download Throughput (Kbps)	56.39



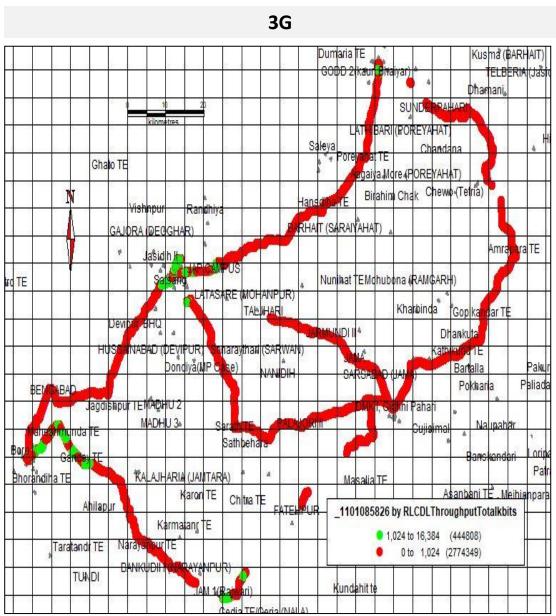
AVG. DOWNLOAD SPEED (Kbps)	56.39
% FILE TRANSFER COMPLETE	2.65
DL throughput	Sample %
0 to 50 Kbps	99.93
50 to 100 Kbps	0.07
100 to 200 Kbps	0.0
200 to 300 Kbps	0.0
>300 Kbps	0.0
Total	100

IV. Dynamic Data Test- 3G DL Details

BSNL

Dynamic Data Testing Complete 673 Kms

Data KPIs - Overall	3G
Average Download Throughput (Mbps)	0.98



AVG. DOWNLOAD SPEED (Mbps)	0.98
% FILE TRANSFER COMPLETE	7.07
DL throughput	Sample %
0 to 0.5 Mbps	83.59
0.5 to 1 Mbps	2.60
1 to 2 Mbps	5.48
2 to 5 Mbps	5.23
>5 Mbps	3.11
Total	100

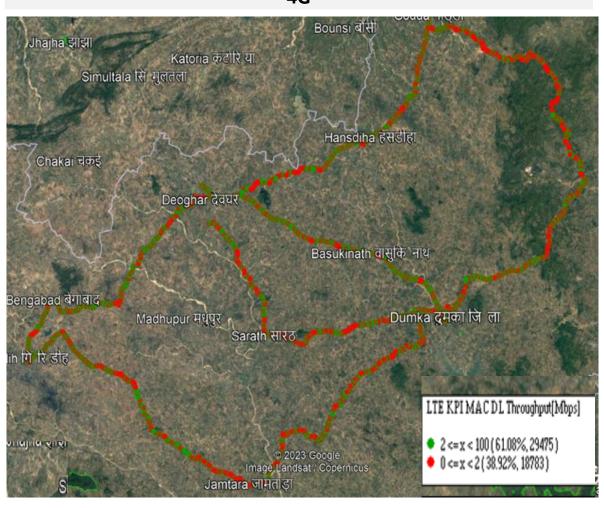
IV. Dynamic Data Test- 4G DL Details

RJIO

Dynamic Data Testing Complete 673 Kms

Data KPIs - Overall	4G
Average Download Throughput (Mbps)	13.31

4G



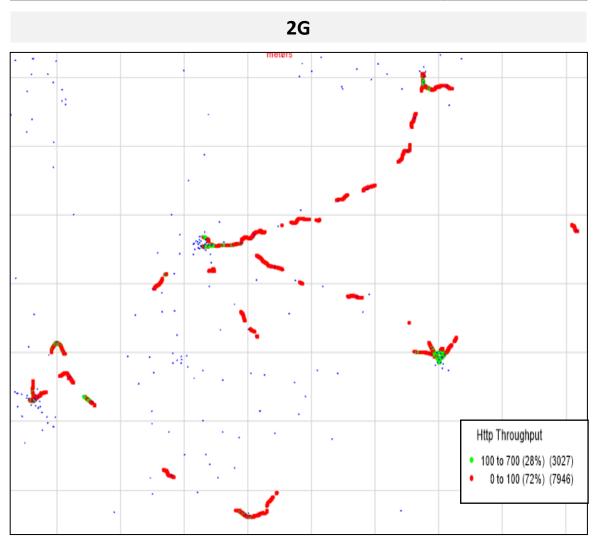
AVG. DOWNLOAD SPEED (Mbps)	13.31
% FILE TRANSFER COMPLETE	100
DL throughput	Sample %
0 to 1 Mbps	31.42
1 to 2 Mbps	7.50
2 to 5 Mbps	15.58
5 to 10 Mbps	15.31
>10 Mbps	30.19
Total	100

IV. Dynamic Data Test-2G DL Details

VIL

Dynamic Data Testing Complete 673 Kms

Data KPIs – Overall	2G
Average Download Throughput (Kbps)	72.20



AVG. DOWNLOAD SPEED (Kbps)	72.20
% FILE TRANSFER COMPLETE	90.64
DL throughput	Sample %
0 to 50 Kbps	53.74
50 to 100 Kbps	18.67
100 to 200 Kbps	15.02
200 to 300 Kbps	12.57
>300 Kbps	0.00
Total	100

IV. Dynamic Data Test-4G DL Details

VIL

Dynamic Data Testing Complete 673 Kms

