

Operator Assisted Drive Test Report EAST GODAVRI SSA JAN - 2024

(RO HYDERABAD)

<u>Key Performance Indicators:</u> All TSPs have met the Drop Call Rate (DCR) benchmark of 2%. All TSPs have met the Call Setup Success Rate (CSSR) of 95%, Rx Quality Benchmark not achieved by VIL VoLTE.

The Operator Assisted Drive Test (OADT) has been carried out by TRAI RO Hyderabad with the help of Service Providers in East Godavari and surrounding areas viz. Rajahmundry, Kakinada, Ravula palem,Amalapuram,YanamTuni,Pithapuram,Peddapuram, Dwarapudi, Samarlakota, Kathipudi, Annavaram etc. from 9:00 AM to 8:00 PM during 22nd January to 25th January 2024. The drive test covered drive route of 480KMs & 7 hotspot over a period of 4 days. Approximately 700 calls were made for each of the 7 networks: Three 2G networks, One 3G network and Three LTE network covering four TSPs.

Overview

Voice Summary Data Summary

Overview

TRAI Hyderabad conducted Operator Assisted Drive Test from 22nd to 25th Jan 2024 covering various locations in East godavari surrounding regions Rajahmundry, Kakinada, Amalapuram, Yanam,Pithapuram,Tuni, Annavaram etc... The performance of Airtel, BSNL, Jio and Vodafone Idea Limited were monitored across various technologies (2G, 3G, and 4G). The test results obtained from these drive tests were utilized to assess the network quality for Voice and Data services in terms of

Voice: Coverage, Quality, Handover Success Rate, Call Setup Success Rate, Drop Call Rate and Block Call Rate.

Data: Download and Upload Throughputs, Web Browsing Delay and Latency **Drive Test Details :**

Voice Tests: Calls were made for 90 sec duration with wait time of 10 sec between calls in all technologies. The drive test covered a drive route of approximately 480 KMs over a period of 4 days from 22nd to 25th jan'2024. Approximately 700 calls were made for each of the 7 networks: three 2G (Lock Mode) networks, one 3G (Dual mode) networks and three VoLTE network covering 4 unique TSPs.

Data Tests:

1.Dynamic data test was conducted for 480kms over a period of 3 days for download throughput for 3G & 4G technologies.

Data Tests were performed at 7 static locations for 2G, 3G & 4G technologies of five iterations at each location.

2. For Voice and Data KPI's, 2G measurement is done with UE locked mode, 3G measurement is done with UE in Dual mode (2G & 3G) and 4G measurement is done with UE in Free Mode.

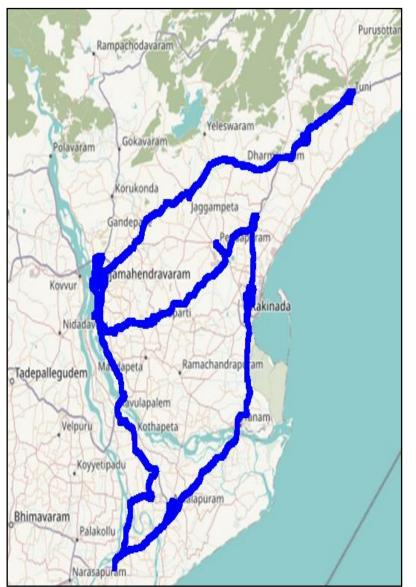
* 3G KPI's which are calculated from UE in Dual Mode (2G & 3G) includes samples and events of 2G.

* 4G KPI's which are calculated from the UE in Free Mode included samples and

Service	Specifications						
Download	2G (Locked) - 500KB, 3G (Dual) - 20 MB, 4G (Free) - 40 MB						
Upload	2G (Locked) - 100KB, 3G (Dual) - 5 MB, 4G (Free) - 10 MB						
Web Browsing	3 links of e commerce website www.amazon.in, www.flipkart.com and www.myntra.com						
Video Streaming	130 Sec Clip						
Latency	32 Bytes on www.google.com						

Overview

Voice & Dynamic Data Test Drive Route



Day-1 Areas Covered -Jonnada to Tuni				
Jonnada Highway	Rajahmundry Highway			
Rajahmundry Highway	Rajanagaram Highway			
Rajanagaram Highway	Jaggampeta Town			
Jaggampeta Town	Kathipudi Highway			
Kathipudi Highway	Annavaram			
Annavaram	Tuni town			
Day-2 Areas Covere	d -Rajahmundry to Kakinada			
Rajahmundry Town	Vemagiri			
Vemagiri	Dwarapudi			
Dwarapudi	Anaparthi			
Anaparthi	Bikkavolu			
Bikkavolu	Samarlakota			
Samarlakota	Peddapuram			
Samarlakota	Pitapuram			
Pitapuram Highway	Kakinada			
-	Rajahmundry(local)-Jonnada to le to Kakinada			
Rajahmundry Town	Rajahmundry Highway			
Jonnada Highway	Ravulapalem			
Ravulapalem	Kothapeta			
Kothapeta	Ambajipeta			
Ambajipeta	P.Gannavaram			
P.Gannavaram	Podalada			
Razole Highway	Amalapuram Town			
Amalapuram Highway	Yanam Highway			
Yanam Highway	Kakinada			

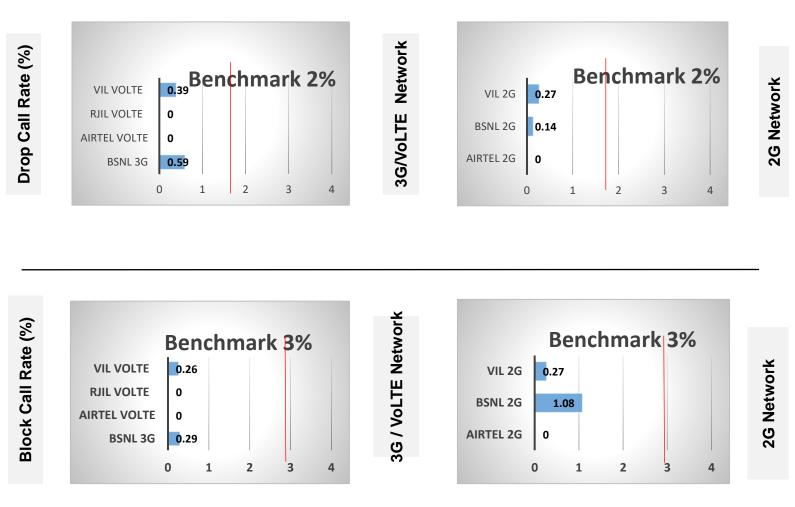
Data Service Test- Static Locations

7 Static Locations				
Annavaram Temple				
RTC Complex - Kakinada				
Govt. Hospital - Kakinada				
RTC Complex - Amalapuram				
Kotagummam Centre - Rajahmundry				
RTC Complex - Rajahmundry				
Railway Station - Rajahmundry				



Voice Calls

QoS compliance of the TSPs in Madurai for Voice across technologies 2G/3G/4G-VoLTE:



KPIs		2G	3G	VoLTE			
	Airtel	BSNL	VIL	BSNL	Airtel	RJIL	VIL
Drop Call Rate %	0	0.14	0.27	0.59	0	0	0.39
Block Call Rate %	0	1.08	0.27	0.29	0	0	0.26

a) All TSPs have met the 2% QOS benchmark of Drop Call Rate (DCR%).

b) Call Block Rate (CBR%) benchmark of 3% was achieved by all TSP's.

Voice Calls

Coverage

a) Percentage of coverage samples for $2G \ge -85$ dBm.

тере	2G				
TSPS	Airtel	BSNL	VIL		
Coverage %	98.4	89.8	82.8		

b) Percentage of coverage samples for $3G \ge -90$ dBm & LTE ≥ -110 dBm

TSP	3G	VoLTE (≥ -110 dBm)			VoLTE (-110 to ≥ -120 dBm)		
	BSNL	Airtel JIO VIL		Airtel	JIO	VIL	
Coverage %	86.2	97.1	96.43	90.01	2.9	3.04	9.9

c) Percentage of time spent on 3G/VoLTE network

TSP	3G		VoLTE	
131	BSNL	Airtel	JIO	VIL
Time spent %	86.59	100	100	99.23

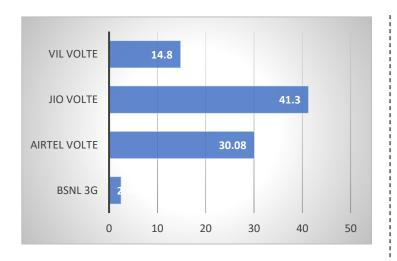
Data Services Static

Key Observations (Average of 7 Hotspots

Data was tested at 7 locations .Following services were tested: Data Download/Upload, Latency (www.google.com), and Web browsing delay (Flipkart, Amazon, PayTm)

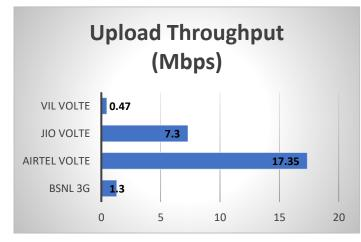
Data Download and Upload Performance (Mbps)

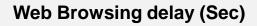
3G/4G Network:

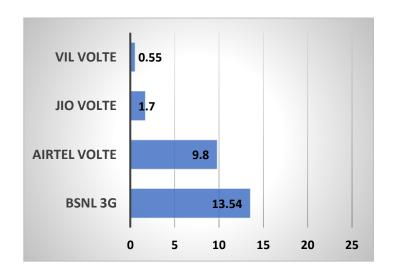


Download Throughput (Mbps)

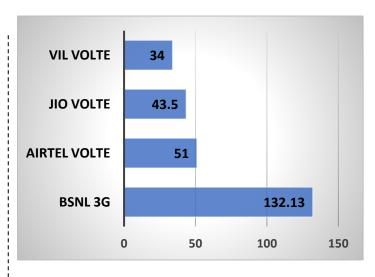
Upload Throughput (Mbps)











Data Services Dynamic

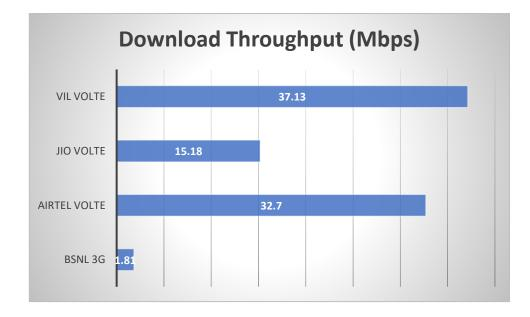
Dynamic Data was tested for 480 Kms. Download Throughput was tested.

Key

Observations

Data Download Performance (Mbps) - Dynamic

3G/4G Network:



Data Services Static Dynamic	VoLTE				
	BSNL 3G	Airtel 4G	JIO 4G	VIL 4G	
Download Throughput (Mbps)	1.81	32.70	15.18	37.13	

Summary

SSA Level Summary-Voice

Voice Call	2G					
voice Call	Airtel	BSNL	VIL			
Call Attempt	622	741	735			
Blocked Call Rate (%)	0	1.08	0.27			
CSSR% (Accessibility)	100	98.92	99.73			
Drop Call Rate (%)	0	0.14	0.27			
Mobility HOSR (%)	98.16	97.49	99.8			
Rx Quality (%)	95.95	96.5	96.51			

Voice Call	3G	١		
	BSNL	Airtel VoLTE	JIO VoLTE	VIL VoLTE
Call Attempt	672	647	752	770
Blocked Call Rate (%)	0.29	0	0	0.26
CSSR% (Accessibility)	99.71	100	99.20%	99.74
Drop Call Rate (%)	0.59	0	0.53%	0.39
Mobility HOSR (%)	100	100	100%	99.9
Rx Quality (%)	95.1	93	96.67%	97.15

Summary

SSA Level Summary-(Average of 7 hotspots)-Data Services

Data Services Static	2G				
Data Services Static	Airtel	BSNL	VIL		
Download Throughput (Kbps)	176.7	113.61	161.62		
Upload Throughput (Kbps)	47.15	61.54	86.71		
Web Browsing Delay (sec)	4.41	60.27	11.11		
Latency (msec)	122.5	208.08	157.11		

	3G	Vol		
Data Services Static	BSNL	Airtel VoLTE	JIO VoLTE	VIL VoLTE
Download Throughput (Mbps)	2.48	30.08	41.3	14.8
Upload Throughput (Mbps)	1.30	17.35	7.3	0.47
Web Browsing Delay (sec)	13.54	9.8	1.7	0.55
Latency (msec)	132.13	51	43.5	34

Data Services Static

SSA Level Summary

Annovaram Tampla	2G					
Annavaram Temple	Airtel	BSNL	VIL			
Download Throughput (kbps)	44.9	88.53	198.2			
Upload Throughput (kbps)	32.8	74.69	95			
Web Browsing Delay (sec)	4.4	78.4	8.9			
Latency (msec)	162.8	207.96	154.8			

PTC Complex Kakinada	2G					
RTC Complex, Kakinada	Airtel	BSNL	VIL			
Download Throughput (kbps)	213.9	71.25	170.6			
Upload Throughput (kbps)	60.4	33.22	59.31			
Web Browsing Delay (sec)	6.3	80.2	9.6			
Latency (msec)	163.8	314.93	138			

Cout Hoopital Kakingda	2G					
Govt. Hospital - Kakinada	Airtel	BSNL	VIL			
Download Throughput (kbps)	92.5	142.19	154.4			
Upload Throughput (kbps)	14.3	78.06	78.87			
Web Browsing Delay (sec)	3	48.8	11.8			
Latency (msec)	86.3	147.15	162			

PTC Complex Amalanuram	2G					
RTC Complex - Amalapuram	Airtel	BSNL	VIL			
Download Throughput (kbps)	228.3	73.33	144.24			
Upload Throughput (kbps)	39.2	32.33	56.26			
Web Browsing Delay (sec)	5.4	76.3	12.5			
Latency (msec)	95.3	198.98	165			

Data Services Static

SSA Level Summary

Kotagummam Centre -	2G				
Rajahmundry	Airtel	BSNL	VIL		
Download Throughput (kbps)	234.3	137.46	139.5		
Upload Throughput (kbps)	125.0	81.09	125.9		
Web Browsing Delay (sec)	3.5	49.2	13.1		
Latency (msec)	101	190.09	177		

PTC Complex Paiahmundry	2G					
RTC Complex - Rajahmundry	Airtel	BSNL	VIL			
Download Throughput (kbps)	238.9	125.11	187.34			
Upload Throughput (kbps)	36.1	76.18	102.46			
Web Browsing Delay (sec)	4	48.4	9.4			
Latency (msec)	135.5	198.24	146			

Deilway Station Deichmundry	2G					
Railway Station - Rajahmundry	Airtel	BSNL	VIL			
Download Throughput (kbps)	184	157.39	137.10			
Upload Throughput (kbps)	22.3	55.24	89.20			
Web Browsing Delay (sec)	4.3	40.6	12.5			
Latency (msec)	112.8	199.25	157			

Data Services Static				Level hmary(contd.)
3G		3		4G	
Annavaram Temple	BSNL	VIL	Airtel	JIO	VIL
Download throughput in Mbps	2.24		57.6	32.84	14.20
Upload Throughput in Mbps	2.58		26.06	20.86	3.42
Web browsing delay in second	8.4		2.6	1.33	2.36
Latency in (msec)	41.63		30.2	34	77

PTC Complex Kakingda	3G		4G		
RTC Complex, Kakinada	BSNL	VIL	Airtel	JIO	VIL
Download throughput in Mbps	1.88		33.8	69.67	35.05
Upload Throughput in Mbps	1.94		25.03	7.2	3.83
Web browsing delay in second	9.6		2.4	1.24	1.73
Latency in (msec)	69.68		23.16	36	65

Govt Hospital Kakinada	3G		4G		
Govt. Hospital - Kakinada	BSNL	VIL	Airtel	JIO	VIL
Download throughput in Mbps	2.49		48.46	45.74	22.88
Upload Throughput in Mbps	0.95		31.6	4.92	2.85
Web browsing delay in second	7.6		3.6	1.37	1.92
Latency in (msec)	46.39		27.5	34	59

PTC Complex - Amalanuram	3G	3G		4G	4G	
RTC Complex - Amalapuram	BSNL	VIL	Airtel	JIO	VIL	
Download throughput in Mbps	1.09		25.3	31.55	42.56	
Upload Throughput in Mbps	1.43		28.06	4.8	5.85	
Video streaming delay in sec	0		0	0	1.18	
Web browsing delay in second	12.2		2.9	1.39	1.38	
Latency in (msec)	70.63		22.5	36	51	

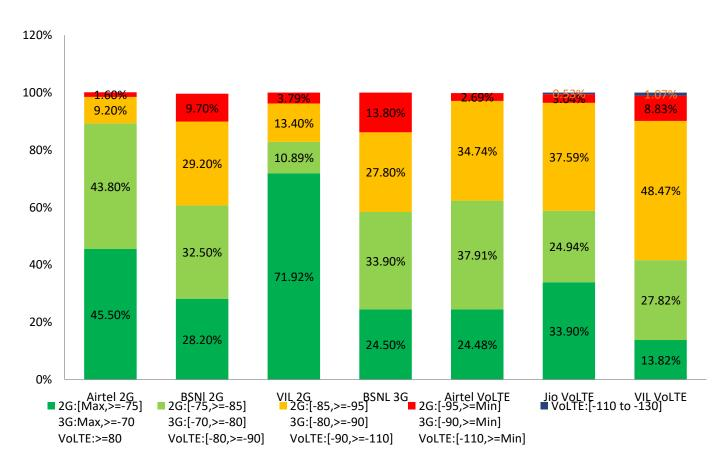
Data Services Static				Level hmary(contd.)
Kotagummam Centre -	3G			4G	
Rajahmundry	BSNL	VIL	Airtel	JIO	VIL
Download throughput in Mbps	2.14		77.9	41.57	42.71
Upload Throughput in Mbps	1.28		24.8	7.82	7.72
Video streaming delay in sec	0		0	0	0.74
Web browsing delay in second	7.4		4.6	1.29	1.97
Latency in (msec)	52.28		25.1	36	58

DTO Osmalan Daishman day	3G		4G		
RTC Complex - Rajahmundry	BSNL	VIL	Airtel	JIO	VIL
Download throughput in Mbps	4.24		22.7	0	26.05
Upload Throughput in Mbps	2.26		21.6	0	3.14
Web browsing delay in second	4.2		2.4	0	1.67
Latency in (msec)	35.38		18.5	0	100

Deilasse Otetien Deielasse Ins	3G		4G		
Railway Station - Rajahmundry	BSNL VIL		Airtel	JIO	VIL
Download throughput in Mbps	4.23		11.9	25.56	47.60
Upload Throughput in Mbps	2.41		10.4	7.42	7.70
Web browsing delay in second	4		4.9	1.17	0.96
Latency in (msec)	29.66		17.5	42	94

RF Coverage relates to the geographical footprint within the system that has sufficient RF signal strength to provide for a call session. The Coverage rate is calculated on the basis of % of samples in which the Rx level \geq -85 dBm, RSCP is \geq -90 dBm & RSRP \geq -110dBm. The details are as follows.

TSP	Coverage Rate %
Airtel 2G	98.4
BSNL 2G	89.8
VIL 2G	82.80
BSNL 3G	86.2
Airtel VoLTE	97.1
Jio VoLTE	96.43
VIL VoLTE	90.10

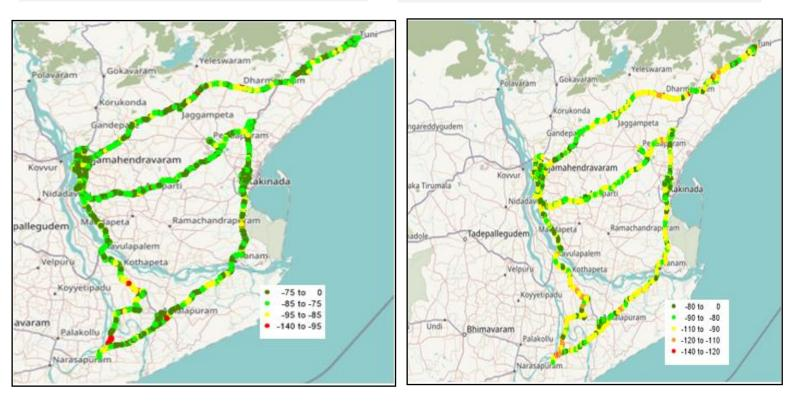


AIRTEL

TSP	Coverage Rate %
Airtel 2G	98.4
Airtel VoLTE	97.1

2**G**

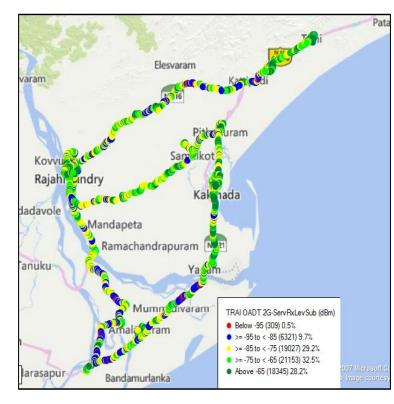
VoLTE



Overall RxLevel	# Samples	%	Overall RSRP	# Samples	%
[Max, >=-75]	2335884	45.5%	[Max, >=-80]	2410619	24.48%
[-75, >=-85]	2248352	43.8%	[-80, >=-90]	3732473	37.91%
[-85, >=-95]	470795	9.2%	[-90, >=-110]	3420832	34.74%
[-95, >=Min]	81205	1.6%	[-110, >=-120]	265071	2.69%
Total	5136236		[-120, >=Min]	17241	0.18%

BSNL

Technology	Coverage Rate %		
2G	89.8		
3G	86.2		
2G	3G		



255	X	a state of the sta	Pata
ram	Elesvaram	Katio idi	
	25%6		
	Sector of the se	Pithauram	
Kovvu	Sam		
Rajahi undry			
Javole		Kakinada	
	lapeta		
	machandrapuran	n 🦉	
iuku	Y	a am	
	Mummaivar	am	
•	malaram	TRAI OADT 3G-Uu_Active Set_RSCP_0 (dBr	m)
~ 60	C C C C	 Below -90.00 (7966) 13.8% >= -90.00 to < -80.00 (16060) 27.8% >= -80.00 to < -70.00 (19565) 33.9% 	

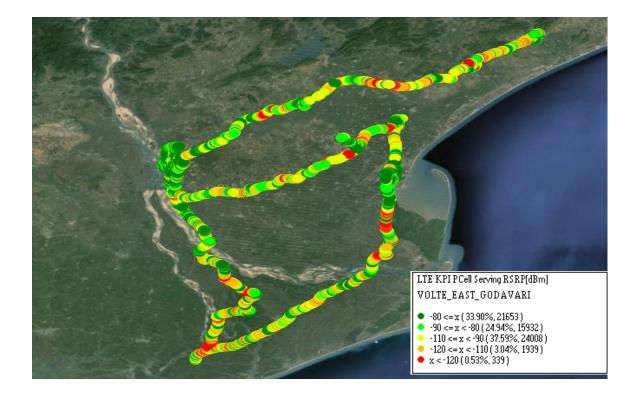
2G				
Overall RxLevel	# Samples	% PDF		
[Max, >=-65]	18345	28.2%		
[-65, >=-75)	21153	32.5%		
[-75, >=-85)	19027	29.2%		
[-85,>=-95]	6321	9.7%		
[-95, >=Min)	309	0.5%		

3G			
Overall RSCP	# Samples	% PDF	
[Max, >=-70]	14181	24.5%	
[-70, >=-80)	19565	33.9%	
[-80, >=-90)	16060	27.8%	
[-90, >=Min)	7966	13.8%	
Total	45868	100%	

%

JIO

Technology	Coverage Rate
VoLTE	96.43

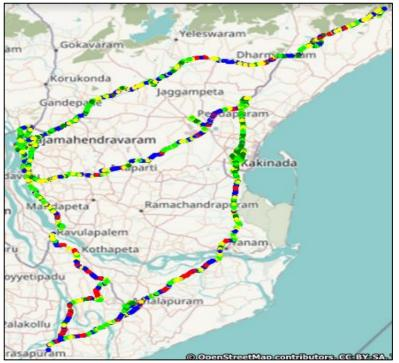


VoLTE				
Overall RSRP	# Samples	%		
[Max, >=-80]	21653	33.9		
[-80, >=-90]	15932	24.94		
[-90, >=- <mark>110</mark>]	24008	37.59		
[-110, >=-120]	1939	3.04		
[- <mark>120</mark> , >=Min]	339	0.53		
Total	63871	100		

Technology	Coverage Rate %
2G	82.8
VoLTE	90.1

2G

VoLTE



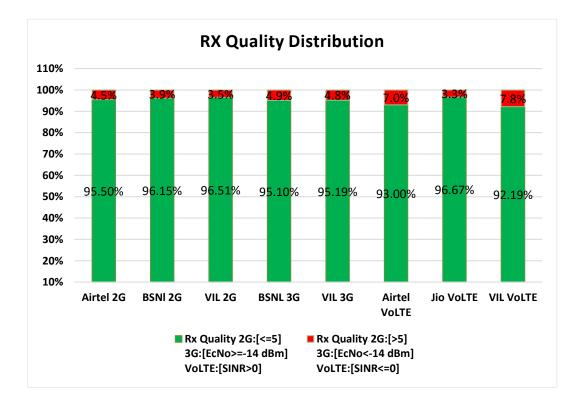
Nelopusram
Gskausram
Contractor Charmaver
2 MAY NOW MANY MANY
Korukonda Gempeta
The second se
athapu'an
Per Starten Starten
Comparate - / Marine -
mahendravaram
Aakinada
hi Kakinaca Bay (
Wandapita Art L
2amachandrapuram
Draksharama Draksharama
anuaralem
Contraction of the second second
Kothapeta
yetipadu
And a state of the
apuram apuram
JE-HANDLENM/ P-
alakote
asugar

Overall RxLevel	# Samples	%
[Max, >=-75]	17600886	71.92
[-75, >=-85]	2663851	10.89
[-85, >=-95]	3278839	13.40
[-95, >=Min]	928714	3.79
Total	24472290	100

Overall RSRP	# Samples	%
[Max, >=-80]	2110249	13.82
[-80, >=-90]	4247335	27.82
[-90, >=-110]	7400355	48.47
[-110, >=-120]	1347982	8.83
[-120, >=Min]	163266	1.07

For measuring voice quality, as per the QoS norms, RxQual <=5 for GSM TSPs, EcNo >= -14 dBm for 3G TSP sand SINR >0 in case of VoLTE is considered to be good, whereas quality beyond this benchmark is considered to be bad. The benchmark should usually be \geq 95%.

TSP	Rx Quality %
Airtel 2G	95.50
BSNL 2G	96.15
VIL 2G	96.51
BSNL 3G	95.1
Airtel VoLTE	93
Jio VoLTE	96.67
VIL VoLTE	92.19



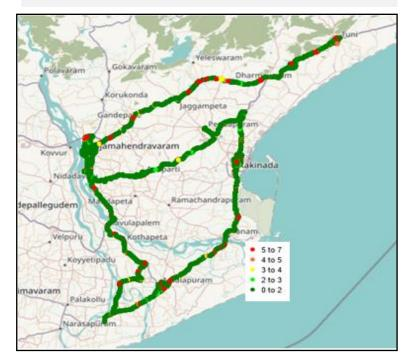
II. Quality Details

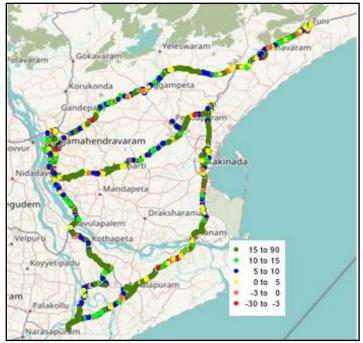
Airtel

Technology	Rx Quality %
2G	95.50
VoLTE	93







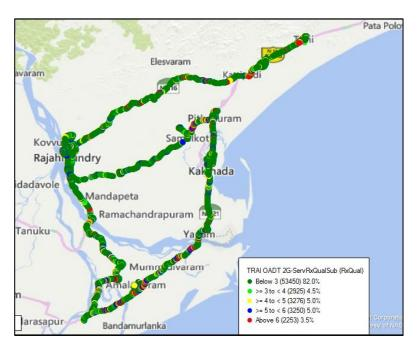


Overall Rx Quality	# Samples	%	Overall SINR	# Samples	%
			(Min, <=-3)	171805	2%
(Min, <=2)	4229290	89.09%	(-3, <=0)	529941	5%
(2, <=3)	113769	2.40%	(0, <=5)	1830777	18%
(3 , <=4)	105399	2.22%	(5, <=10)	2667355	27%
(4 , <=5)	85380	1.80%	(10, <=15)	1697981	17%
(5 , <=Max)	213482	4.50%	(15, <=Max)	3037444	31%
Total	4747320		Total		

II. Quality Details

BSNL	
Technology	Rx Quality %
2G	96.5
3G	95.1

2**G**



Overall Rx Quality	# Samples	% PDF
(Min, <=2)	53450	82.0%
(2, <=3)	2925	4.5%
(3 , <=4)	3276	5.0%
(4 , <=5)	3250	5.0%
(5 , <=Max)	2253	3.5%
Total	65154	100%

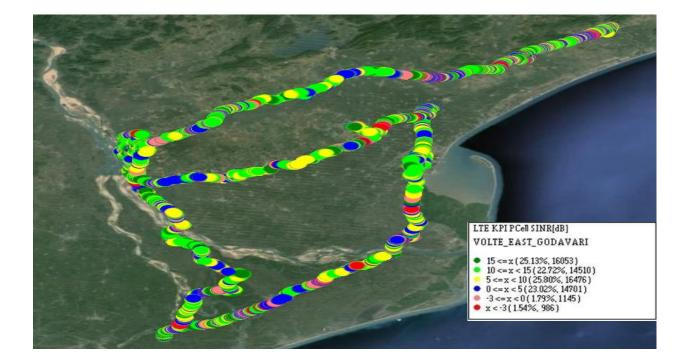
3G



Overall EcNo	# Samples	% PDF
(Max, <=-6)	8224	14.2%
(-6, <=-9)	15797	27.3%
(-9, <=-11)	18184	31.5%
(-11, <=-14)	12712	22.0%
(-14, <= Min)	2855	4.9%
Total	57772	100%

II. Quality Details

JIO	
Technology	Rx Quality %
VoLTE	96.67



Overall SINR	# Samples	%
(Min, <=-3)	986	1.54
(-3, <=0)	1145	1.79
(0, <=5)	14701	23.02
(5, <=10)	16476	25.80
(10, <=15)	14510	22.72
(15, <=Max)	16053	25.13
Total	63871	100

For measuring voice quality, as per the QoS norms, RxQual <=5 for GSM TSPs, EcNo >= -14 dBm for 3G TSPs and SINR >-3 in case of VoLTE is considered to be good, whereas quality beyond this benchmark is considered to be bad. The benchmark should usually be \geq 95%.

VIL	
Technology	Rx Quality %
2G	96.51
VoLTE	97.15

2**G**

VoLTE

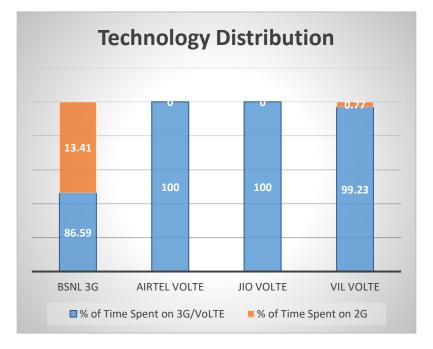


Overall Rx Quality	# Samples	%
(Min, <=2)	5850442	93.19
(2, <=3)	67558	1.08
(3 , <=4)	70322	1.12
(4 , <=5)	70332	1.12
(5 , <=Max)	219605	3.50
Total	6278259	



Overall SINR	# Samples	%
(Min, <=-3)	433903	2.85
(-3, <=0)	758438	4.97
(0, <=5)	2130566	13.98
(5, <=10)	2931724	19.23
(10, <=15)	3571435	23.43
(15, <=Max)	5419140	35.55
Total	15245206	

TSP	% of Time Spent on 3G/VoLTE
BSNL 3G	86.59
Airtel VoLTE	100
Jio VoLTE	100
VIL VoLTE	99.23



Airtel

Technology	Time Spent on 4G
4G	100 %

BSNL

Technology	Time Spent on 3G
3G	86.59 %

JIO

Technology	Time Spent on 4G
4G	100 %

VIL

Technology	Time Spent on 4G
4G	99.23 %

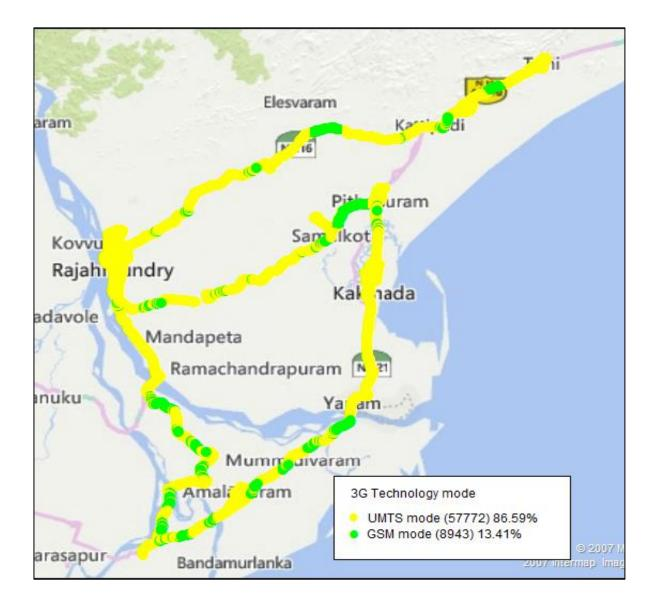
III. Technology Details





BSNL

Technology	Time Spent on 3G
3G	86.59 %



III. Technology Details

JIO	
Technology	Time Spent on 4G
4G	100%



III. Technology Details

VIL

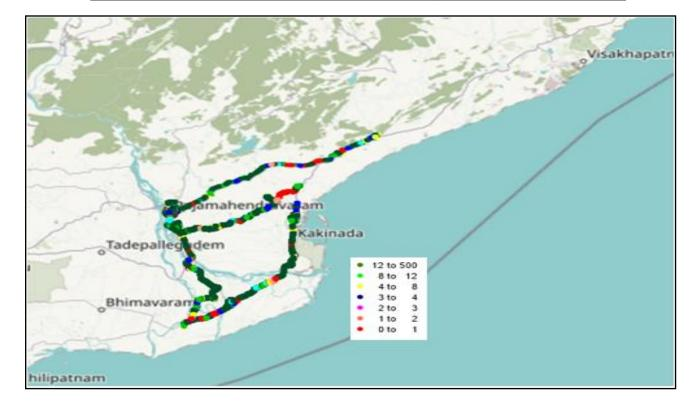
Technology	Time Spent on 4G
4G	99.23 %



IV. Dynamic Data Test-4G DL Details

Airtel

Data KPIs – Overall	4G
Download Throughput (Mbps)	26.8

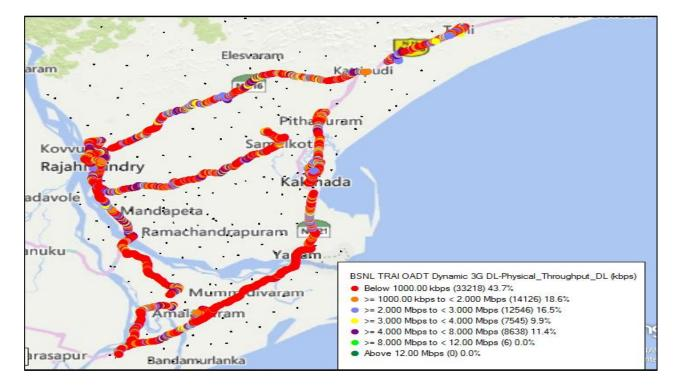


DL throughput	No of Sample	%
0 to 1 Mbps	472442	2.9%
1 to 2 Mbps	321266	2.0%
2 to 3 Mbps	460095	2.9%
3 to 4 Mbps	446601	2.8%
4 to 8 Mbps	1602880	9.9%
8 to 12 Mbps	1571122	9.7%
>12 Mbps	11256228	69.78%
Total	16130634	

IV. Dynamic Data Test-3G DL Details

BSNL

Data KPIs - Overall	3G
Download Throughput (Mbps)	1.81

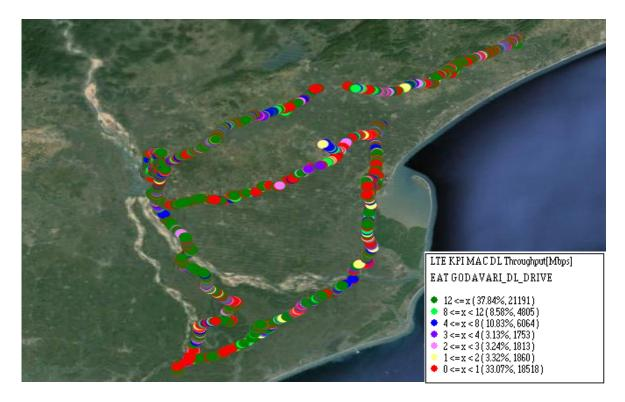


DL throughput	No of Samples	%
0 to 1 Mbps	33218	43.7
1 to 2 Mbps	14126	18.6
2 to 3 Mbps	12546	16.5
3 to 4 Mbps	7545	9.9
4 to 8 Mbps	8638	11.4
8 to 12 Mbps	6	0.0
>12 Mbps	0	0.0

IV. Dynamic Data Test-4G DL Details

JIO

Data KPIs - Overall	4G
Download Throughput (Mbps)	15.185

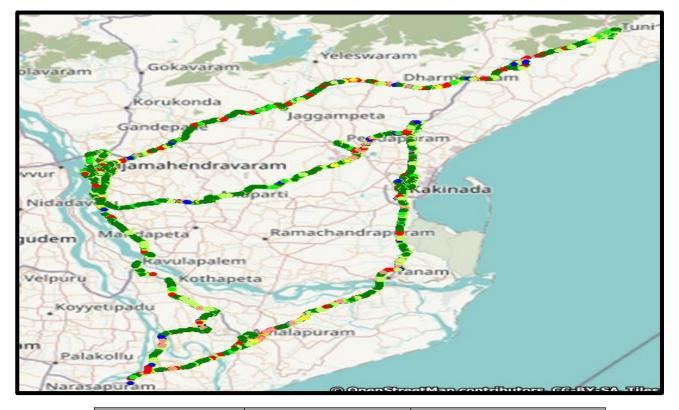


DL Throughput	No of Sample	%
0 to 1 Mbps	16448	24.42%
1 to 2 Mbps	5603	8.32%
2 to 3 Mbps	5780	8.58%
3 to 4 Mbps	5764	8.56%
4 to 8 Mbps	18126	26.91%
8 to 12 Mbps	11051	16.41%
>12 Mbps	4584	6.81%

IV. Dynamic Data Test-4G DL Details

VIL

Data KPIs - Overall	4G
Download Throughput (Mbps)	37.13



DL throughput	No of Sample	%
0 to 1 Mbps	1376736	5.00%
1 to 2 Mbps	797727	2.90%
2 to 3 Mbps	902965	3.28%
3 to 4 Mbps	928714	3.37%
4 to 8 Mbps	4 to 8 Mbps 3278839	
8 to 12 Mbps	2663851	9.67%
>12 Mbps	>12 Mbps 17600886	
Total	27549718	100

V. TRAI MySpeed App

Airtel

Technology - 4G	Annavaram Temple		Govt. Hospital - Kakinada	RTC Complex - Amalapuram	Kotagummam Centre - Rajahmundry	RTC Complex - Rajahmundry	Railway Station - Rajahmundry
Download Speed Mbps	44.96	41.08	48.88	42.47	45.82	45.49	56.43
Upload Speed Mbps	28.67	21.04	28.84	19.64	13.96	19.68	37.14

BSNL

Technology - 4G	Annavaram Temple		Govt. Hospital - Kakinada	RTC Complex - Amalapuram	Kotagummam Centre - Rajahmundry	RTC Complex - Rajahmundry	Railway Station - Rajahmundry
Download Speed Mbps	3.4	2.61	2.26	1.82	2.34	2.67	2.42
Upload Speed Mbps	1.05	1.9	2.11	1.98	1.32	1.89	1.86

JIO

Technology - 4G	Annavaram Temple	RTC Complex - Kakinada	Govt. Hospital - Kakinada	RTC Complex - Amalapuram	Kotagummam Centre - Rajahmundry	RTC Complex - Rajahmundry	Railway Station - Rajahmundry
Download Speed Mbps	45.48	84.89	61.73	43.61	65.96	NA	81.54
Upload Speed Mbps	20.16	25.34	17.49	16.14	25.03	NA	31.58

VIL

Technology - 4G	Annavaram Temple		Govt. Hospital - Kakinada	RTC Complex - Amalapuram	Kotagummam Centre - Rajahmundry	RTC Complex - Rajahmundry	Railway Station - Rajahmundry
Download Speed Mbps	26.74	35.07	43.61	31.04	36.95	28.36	36.08
Upload Speed Mbps	5.70	5.84	12.81	3.82	4.82	4.35	5.88



Г

NH/SH Routes Covered in OADT by Airtel/BSNL/RJIL/VIL				
S.No	No. of NH/SH Routes	NH routes	SH routes	Distance(Km)
1	Ravulapalem-Tuni	NH-216		130
2	Vemagiri-Samarlakota		SH-17	48
3	Samarlakota-Pitapuram		SH-173	14
4	Pitapuram-Razole	NH-216		96
5	Ravulapalem - Ambajipeta		SH-18	28
6	Ambajipeta-P Gannavaram		SH-225	7
7	P. Gannavaram-Podalada		SH-15	14
8	Rajahmundry to Kakinada	NH 216	SH 17	70
9	Jonnada to Amalapuram	NH 216 NH 216A		40