File No. 304-3/2015-QoS TELECOM REGULATORY AUTHORITY OF INDIA (Quality of Service Division)

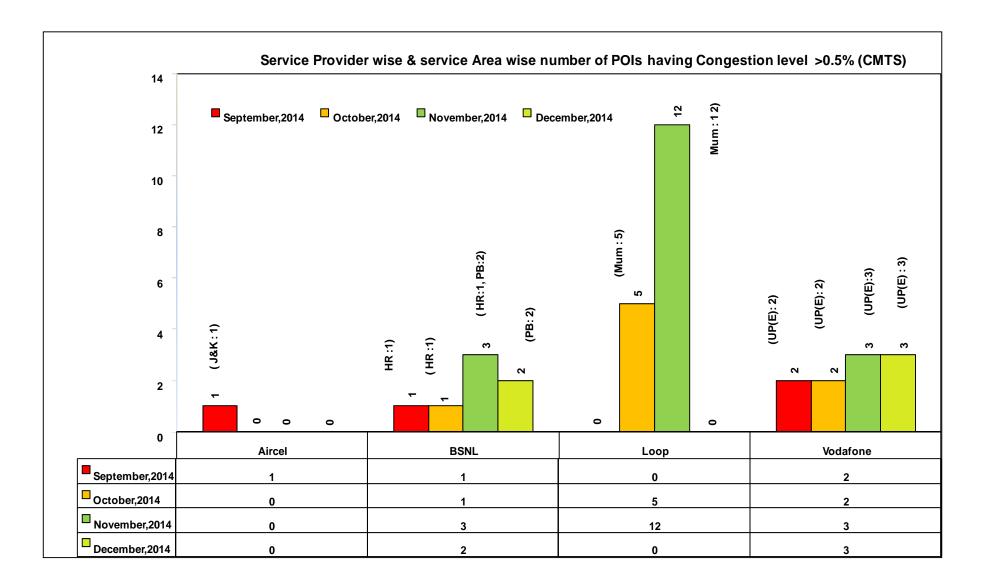
Dated: 13th February, 2015

Point of Interconnection (POIs) Congestion report of the Cellular Mobile Telephone Service Providers (CMTS) and Basic Telephone Service (Wireline) Providers for the months of October, November & December, 2014.

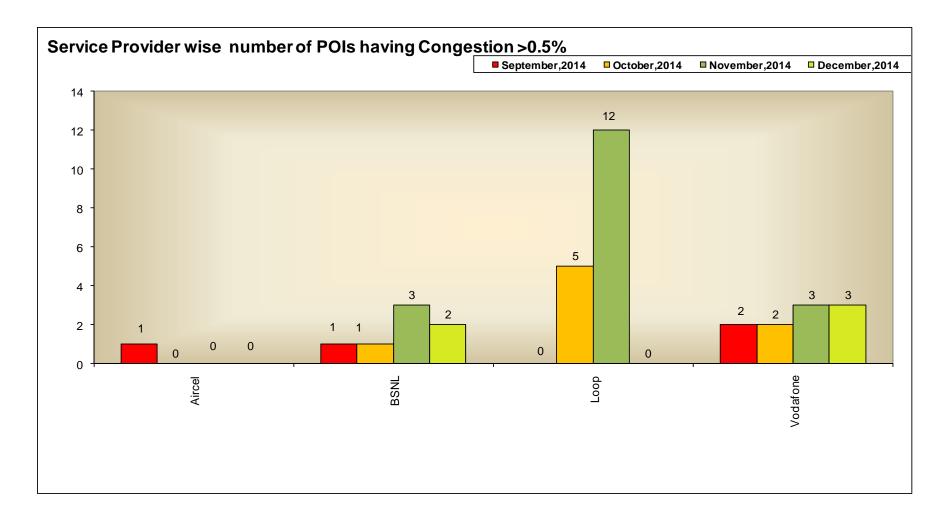
TRAI has been monitoring the level of congestion at the Point of Interconnection (POI) between various service providers on monthly basis. This parameter signifies the ease with which a customer of one network is able to communicate with a customer of another network. This parameter also reflects as to how effective is the interconnection between two networks. The benchmark notified by TRAI in the QoS Regulations for this parameter is <0.5%. This means out of 200 calls between two operators only one call should face congestion. The result of the monitoring reveals that degree of congestion between the operators is generally within limit in most of the areas.

A. Cellular Mobile Telephone Service :

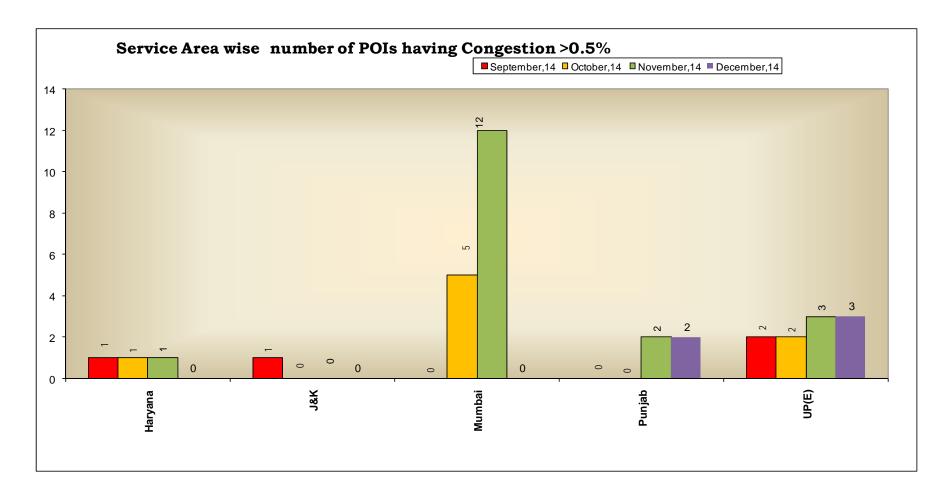
- Cellular Mobile Service Providers (CMSPs) have submitted their POIs Congestion Reports to TRAI for the months of October, November & December, 2014.
- This report includes only the Service Providers who do not meet TRAI's stipulated POI Congestion benchmark of <0.5% in any of their service area.
- The number of POIs having congestion has increased from 4 POIs in September 2014 to 5 POIs in December, 2014.
- M/s Aircel has no POI congestion in month of October. November & December, 2014.
- M/s Vodafone has congestion in 2 POIs in October, 2014, 3 POIs in November and 3 POIs in December, 2014.
- M/s Loop has congestion in 5 POIs in October,2014, 12 POIs in November. The CMTS Licence of M/s Loop has expired on 28th November, 2014. Now, the service of M/s Loop is closed.
- M/s BSNL has congestion in 1 POI in October 2014, 3 POIs in November and 2 POIs in December.2014
- The affected circles/states due to POI congestion are Haryana, Mumbai, Punjab and UP(E).



(ii) Service Provider wise POI Congestion (CMTS)



(iii) Service Area wise POI Congestion (CMTS)

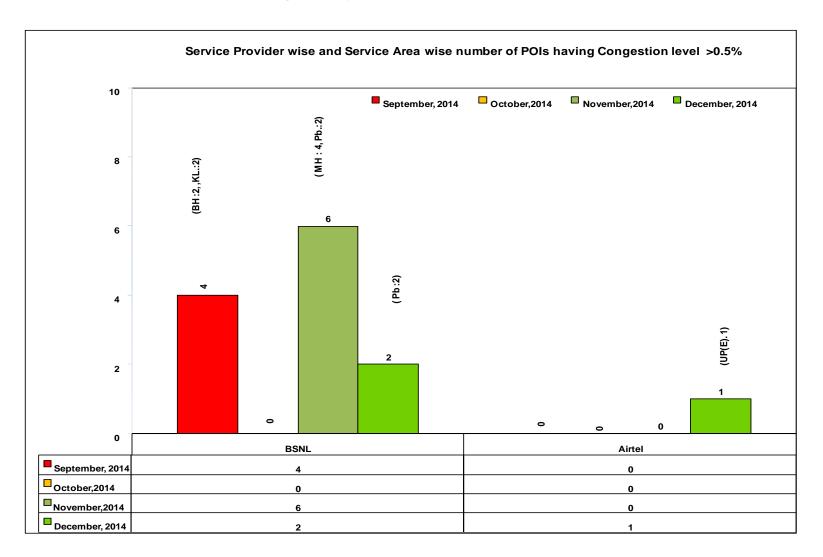


Basic Telephone Service (Wireline):

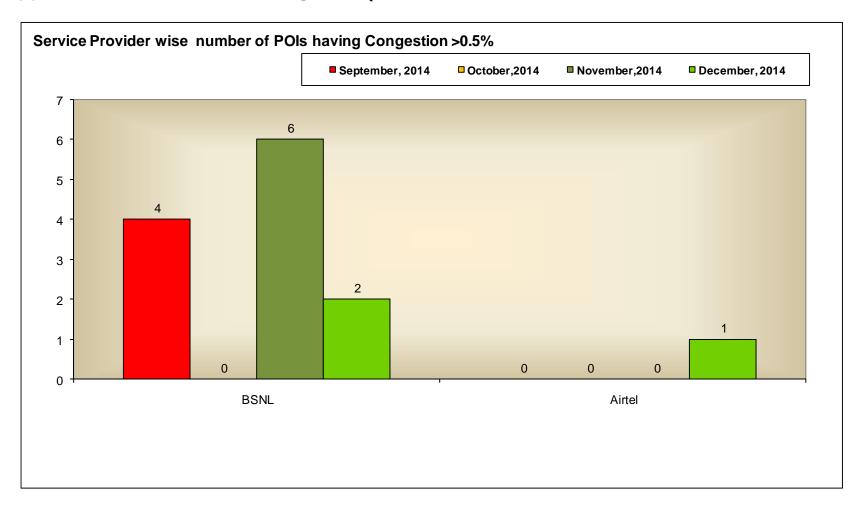
As per the Regulations, 2009, Basic Telephone Service (Wireline) Providers have submitted their POIs Congestion Reports to TRAI for the months of October, November & December, 2014.

- This report includes only the Service Providers who do not meet the TRAI's stipulated POI Congestion benchmark of <0.5% in any of their service area.
- The POI Congestion Report shows that the performance of the Basic Telephone Service (Wireline) providers with respect to the congestion on POIs in the month of December,2014 has decreased from 4 in September 2014 to 3 in December 2014.
- M/s BSNL has congestion in no POI in October, 6 POIs in November and 2 POIs in December, 2014.
- M/s Airtel has congestion in 1 POI in December,2014.
- The affected Circles/ States due to POI congestion are MH, Punjab and UP(W).

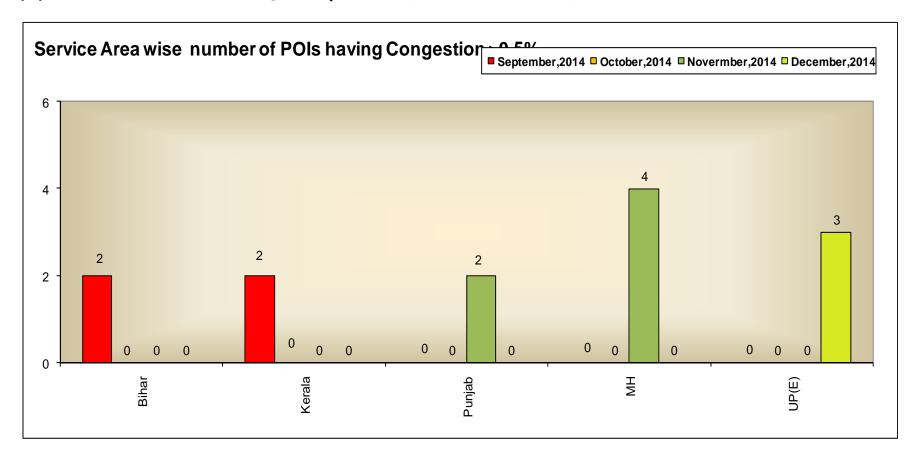
(iv) Service Provider wise POI Congestion (Basic Telephone Service (Wireline)



(v) Service Provider wise POI Congestion (Basic Telephone Service (Wireline)



(vi) Service Provider wise POI Congestion (Basic Telephone Service wireline)



The non-provisioning and insufficient provisioning of telecom circuit resource as per traffic requirements leads to:

- inter-network congestion at the Point of Interconnection (POI)
- loss of calls
- repeated call attempts by consumers
- deterioration in Quality of Service (QoS)

> consumer dissatisfaction

Contact Address in case any clarification required:

Advisor (CA &QoS), TRAI Mahanagar Doorsanchar Bhawan, Jawahar Lal Nehru Marg (Old Minto Road), New Delhi - 110002. Telephone - 011 - 23230404

Authorised for issue

Advisor (CA & QoS)

Analysis - Service Area wise (CMTS) No. of POIs having congestion level > 0.5% and >25%										
SL. No.	Circles	September,2014		October,2014		November,2014		December,2014		
		>0.5%	>25%	>0.5%	>25%	>0.5%	>25%	>0.5%	>25%	
1	Haryana	1	0	1	0	1	0	0	0	
2	J&K	1	0	0	0	0	0	0	0	
3	Mumbai	0	0	5	4	12	12	0	0	
4	Punjab	0	0	0	0	2	0	2	0	
5	UP(E)	2	0	2	0	3	1	3	0	
Total		4	0	8	4	18	13	5	0	

Analysis - Service Provider wise (CMTS) No. of POI having congestion level 0.5% and >25% **Operators** September, 2014 October,2014 November,2014 December, 2014 >25% >0.5% >25% >0.5% >0.5% >25% >0.5% >25% Aircel Ltd. Bharti Airtel BSNL Idea Loop Mobile NR NR MTNL **Quadrant Televentures** RCOM RTL Sistema **Tata Teleservices** Uninor Videocon Vodafone Total

Service Provider wise POI Congestion of Basic Telephone Service (Wireline) Name of SL. September, 2014 October, 2014 November, 2014 December, 2014 Service No. provider **BSNL** 0 6 1 4 2 2 Airtel 0 0 1 0

Service Area wise (Basic Telephone-Wireline) No. of POIs having congestion level 0.50% &>25%

SL. No.	Circles	Septemb	er,2014	Octobe	er,2014	Novermi	per,2014	Decemb	er,2014
1	Bihar	2	0	0	0	0	0	0	0
2	Kerala	2	2	0	0	0	0	0	0
3	MH	0	0	0	0	4	0	0	0
4	Punjab	0	0	0	0	2	0	0	0
5	UP(E)	0	0	0	0	0	0	3	0
Total		4	2	0	0	6	0	3	0