## Information note to the Press (Press Release No. 70/2009/QoS) Telecom Regulatory Authority of India

#### For Immediate Release

Tel. No. : 011-23230404 Fax : 011-23213036 E-mail : <u>advqos@trai.gov.in</u> Website : <u>www.trai.gov.in</u>

#### TRAI Releases Network/POIs congestion report of the Cellular Mobile Service Providers (CMSPs) for the months of April, May & June 2009

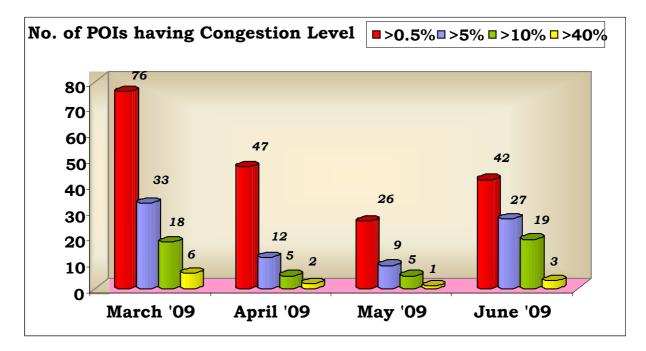
The growth of mobile network is taking place at a very rapid pace and about 11.6 million subscribers are added every month. In order to ensure seamless interconnection, TRAI has been monitoring the level of congestion at the Point of Interconnection (POI) between various service providers on a monthly basis. This parameter signifies the ease with which a customer of one network is able to communicate with a customer of another network. This parameter also reflects as to how effective is the interconnection between two networks. The benchmark notified by TRAI in the QoS Regulations for this parameter is <0.5%. This means out of 200 calls between two operators only one call should face congestion problem. The result of the monitoring reveals that in a number of areas, the degree of congestion between the operators is alarming. In a number of cities, the level of congestion between the networks of different operators is far more than this benchmark.

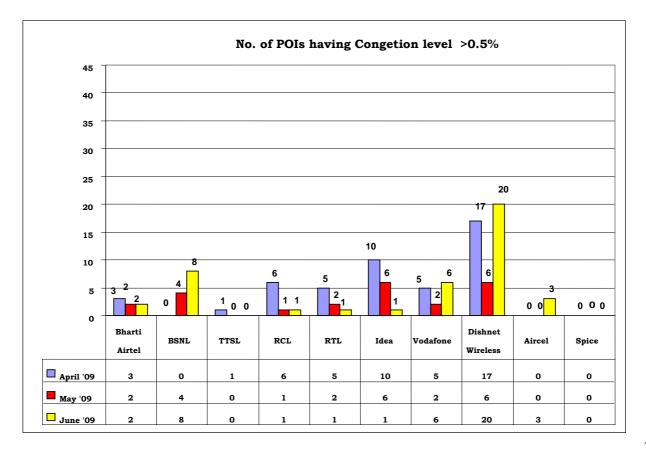
Cellular Mobile Service Providers have submitted their POIs Congestion Reports in TRAI for the months of April, May and June 2009.

- We have included only the Service Providers who do not meet the TRAI stipulated POI Congestion benchmark of <0.5% in any of their service areas.
- The POI Congestion Report analysis for the month of April, May and June 2009 shows that the performance of the CMSPs with respect to the congestion on POIs has improved in the month of June 2009 as compared with the performance in March 2009. During the period Cellular Mobile Telephone Subscriber base has increased from 391.76 million in March 2009 to 427.29 million in June 2009. The number of POIs having congestion has decreased from 76 in March 2009 to 42 in June 2009.
- Out of these 42 POIs in June 2009, in 27 POIs, the level of congestion is more than 5% as compared to 33 POIs in March 2009.
- The number of worst affected POIs where the level of congestion is more than 10% is 22 in June 2009, whereas it was 24 in the month of March 2009. Out of these 22 POIs, in 3 POIs the level of congestion is more than 40% whereas it was 6 in the month of March 2009.
- In respect of POIs from Private CMSPs to BSNL/MTNL, the number of POIs having congestion has decreased from 27 in March 2009 to 14 in the month of June 2009.

- During the same period, the number of POIs having congestion among the Private CMSPs has decreased from 49 in March 2009 to 28 in June 2009.
- Amongst the service providers as of June 2009, Dishnet Wireless have congestion in (20 POIs) followed by BSNL (8 POIs) and Vodafone (6 POIs).
- The Circles/ States more affected due to POI congestion are Bihar (9 no. of congested PoIs) followed by UP-East (7 PoIs), and Orissa (6 PoIs).

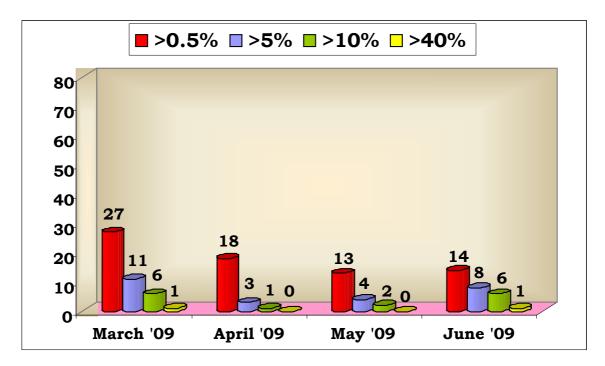
The analysis of the degree of congestion in these POIs is given below:-



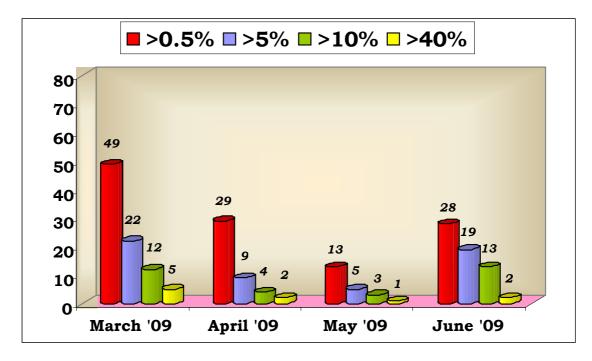


The POI congestion level between Private Service Providers and BSNL, and also among the Private Service Providers is given below in graphs: -

# Number of POIs having congestion level between Private Service Providers and BSNL/MTNL



Number of POIs having congestion level among the Private Service Providers



### Critical Analysis - Operator wise: -

The worst affected POIs where Congestion level on point of interconnections (POIs) is more than 10%, from Private Service Providers to BSNL and Private Service Providers to Private Service Providers for the month of June 2009 : -

	POIs between Private Operators and BSNL/MTNL											
Bharti Airtel	Tata Teleservices	Reliance Com/ Reliance	Idea Cellular	Vodafone	Dishnet Wireless	BSNL						
_		Telecom		J&K :- Level-1 Jammu = 12.3%	<b>Orissa :-</b> <b>Level - 2</b> Balasore = 46.67% Phulbani = 33.74% <b>J&amp;K :-</b> Cellone Srinagar = 18.86% <b>Bihar :-</b> Cellone Patna = 11.04% <b>Level-1</b> Raj Nagar NLD = 14.29%	With Pvt. Opt. <b>MH :-</b> BPL Cellular =45.43% Hutch = 24.44% <b>J&amp;K :-</b> Reliance = 26.77% <b>UP-E :-</b> Airtel = 52.43% <b>Tamilnadu :-</b> Bombay 2 FTN (MTNL) = 10.79% <b>Rajasthan :-</b> Shyam UASL = 19.09% <b>MP :-</b> Vodafone = 18.65%						

	POIs among the Private Operators											
Bharti Airtel	Tata Teleservices	Reliance Com/ Reliance Telecom	Idea Cellular	Vodafone	Dishnet Wireless	Aircel						
<b>Kolkata :-</b> Sistema = 19.94%	-	-	-	<b>UP-E :-</b> Vodafone NLD = 13.56% Spice NLD = 27.56%	<b>NE :-</b> Airtel = 37% <b>UP-E :-</b> Airtel = 26.99%	<b>Tamilnadu :-</b> Airtel Salem = 13.55%						

The non-provisioning and insufficient provisioning of telecom circuit resource as per traffic requirements leads to:

- > inter-network congestion at the Point of Interconnection (POI)
- loss of calls
- > repeated call attempts by consumers
- deterioration in Quality of Service (QoS)
- consumer dissatisfaction

The network congestion report of all CMSPs for the period April, May and June 2009 is placed at TRAI website – <u>www.trai.gov.in</u>

Contact Address in case any clarification required:

Advisor (QoS), TRAI Mahanagar Doorsanchar Bhawan, Jawahar Lal Nehru Marg (Old Minto Road), New Delhi - 110002. Telephone - 011 - 23230404

Authorised for issue

Advisor (QoS)

	Comparative POI Congestion level of Cellular Mobile Service Providers															
Operators	March, 2009				April,	2009		May, 2009				June, 2009				
Operators	<mark>&gt;0.5%</mark>	>5%	>10%	<mark>&gt;40%</mark>	<b>&gt;0.5%</b>	>5%	>10%	>40%	> <b>0.5</b> %	>5%	>10%	>40%	<mark>&gt;0.5%</mark>	>5%	<b>&gt;10%</b>	<b>&gt;40%</b>
Bharti Airtel	3	2	0	0	3	1	0	0	2	1	0	0	2	1	1	0
BSNL	0	0	0	0	NR	NR	NR	NR	4	3	1	1	8	8	7	2
Tata Teleservices	1	1	0	0	1	1	1	1	0	0	0	0	0	0	0	0
RCL	16	7	5	0	6	2	1	0	4	1	1	0	1	0	0	0
RTL	18	13	8	4	5	1	0	0	2	1	0	0	1	1	0	0
Idea	18	3	1	1	10	0	0	0	6	0	0	0	1	0	0	0
Vodafone	11	6	3	1	5	1	0	0	2	1	1	0	6	3	3	0
Dishnet Wireless	6	1	1	0	17	6	3	1	6	2	2	0	20	11	7	1
Aircel Ltd.	0	0	0	0	0	0	0	0	0	0	0	0	3	3	1	0
Spice	3	0	0	0	0	0	0	0	0	0	0	0	0	0	0	0
Total	<b>76</b>	33	18	6	47	12	5	2	26	9	5	1	42	27	19	3

	Analysis - No. of POIs having congestion level License Service Area wise																
SL.	Circles				April	, 2009			May,	2009			June,	2009			
No.		> <b>0.5</b> %	>5%	>10%	> <b>40</b> %	> <b>0.5</b> %	>5%	>10%	> <b>40</b> %	>0.5%	>5%	>10%	> <b>40</b> %	>0.5%	>5%	>10%	> <b>40</b> %
1	Andhra Pradesh	8	4	1	0	3	2	2	2	1	1	1	0	0	0	0	0
2	Assam	7	4	1	0	2	0	0	0	1	0	0	0	0	0	0	0
3	Bihar	13	3	0	0	10	2	0	0	7	2	0	0	9	5	2	0
4	Chennai	0	0	0	0												
5	Delhi	1	1	1	1	2	0	0	0	0	0	0	0	0	0	0	0
6	Gujarat	3	2	1		1	0	0	0	0	0	0	0	0	0	0	0
7	Haryana	3	3	2		1	1	0	0	0	0	0	0	0	0	0	0
8	Himachal Pradesh	7	3	3		2	0	0	0	2	1	1	0	1	0	0	0
9	J & K	0	0	Ũ	-		0	Ŷ	0	2	1	1	0	4	4	3	0
10	Karnataka	4	0	0	0	3	2	2	0	2	1	1	0	0	0	0	0
11	Kerala	3	1	0	0	-	0	0	0	1	0	0	0	0	0	0	0
12	Kolkata	8	6	6	4	2	0	0	0	0	0	0	0	1	1	1	0
13	Madhya Pradesh	0	0	-	-	0	0	0	0	1	0	0	0	1	1	1	0
14	Maharashtra	2	0	0	0	1	0	0	0	5	3	1	1	4	3	2	1
15	Mumbai	6	0	0	0	4	1	0	0	0	0	0	0	2	1	0	0
16	North East	2	1	1	0	4	0	0	0	1	0	0	0	2	1	1	0
17	Orissa	0	0	0	0	2	0	0	0	1	0	0	0	6	2	2	1
18	Punjab	2	1	0	0	1	1	0	0	0	0	0	0	0	0	0	0
19	Rajasthan	1	0	0	0	1	0	0	0	0	0	0	0	1	1	1	0
20	Tamilnadu	0	0	0	0	0	0	0	0	1	0	0	0	4	4	2	0
21	UP - East	1	0	0	0	2	1	0	0	1	0	0	0	7	4	4	1
22	UP - West	3	2	1	1	1	1	0	0	0	0	0	0	0	0	0	0
23	West Bengal	2	2	1	0	1	1	1	0	0	0	0	0	0	0	0	0
	Total	76	33	18	6	47	12	5	2	<mark>26</mark>	9	5	1	42	27	19	3

POIs Congestion Report of M/s Bharti Airtel Limited for the months of April, May & June 2009										
Name of Circle and POIs	B	enchmark <0.5%	/o	Remarks						
Name of Circle and POIS	April ,2009	May,2009	June,2009							
Bihar										
Cellone	8.50%	8.68%	2.48%	63 E1s has been commissioned on 22nd June'09, now the congestion is within limit (<0.5%)						
Kolkata										
POI with Private Operators										
Sistema Kolkata	0.00%	0.00%	19.94%	Sistema had launched the services with 1 E1 for OG and 2E1s for incoming. Traffic volume was much above the deployed capacity currently. Augmentation is in progress.						
North East										
Cellone	3.00%	0.80%	0.00%							
Kerala										
POI with Private Operators										
Aircel	1.87%	0.00%	0.00%							

POIs Congestion Report of M/s Tata Teleservices for the months of April, May & June 2009

Name of Circle and POIs	B	enchmark <0.5%	6	Remarks
Name of Officie and Fors	April ,2009	May,2009	June,2009	Kemarks
Andhra Pradesh				
POI with Private Operators				
Aircel	58.10%	0.00%	0.00%	

Name of Circle and POIs	B	enchmark <0.5	%	A sting taken assest
Name of Circle and POIS	April ,2009	May,2009	June,2009	Action taken report
Madhya Pradesh				
POI with Private Operators				
Bharti	0.00%	1.61%	0.00%	
Bihar				
POI with BSNL Level 2 TAX				
Saharsa	1.60%	0.00%	0.00%	
POI with Private Operators	1.00 /8	0.00 /8	0.0078	
				42 E1 demanded from Airtel, Port confirmation
Airtel	2.60%	2.30%	2.10%	awaited from Airtel.
Karnataka				
POI with BSNL Level 2 TAX - Basic POIs				
3SNL Tax	4.76%	0.00%	0.00%	
UP - East				
POI with Private Operators				
3harti	0.00%	1.70%	0.00%	
West Bengal				
POI with Private Operators				
RTL	11.52%	0.00%	0.00%	
Haryana				
POI with Private Operators				
RTL	6.72%	0.00%	0.00%	
Himachal Pradesh				
POI with BSNL Level 2 TAX - Basic POIs				
Hamirpur	0.00%	20.00%	0.00%	
Delhi				
POI with Private Operators				
Tata	1.70%	0.00%	0.00%	

Name of Circle and POIs	B	enchmark <0.5	%			
Name of Circle and POIS	April ,2009	May,2009	June,2009	Remarks		
Bihar						
POI with BSNL Level 2 TAX						
Saharsa	9.17%	7.01%	7.19%	Augmentation of Pol is approved but as per the instructions of SSA. Pol built up has to be shifter from Microwave building to TAX building BSNL order for the same is awaited.		
POI with Private Operators						
Airtel Local with Patna	2.67%	0.00%	0.00%			
Assam						
Cellone	0.00%	1.30%	0.00%			
POI with BSNL Level 2 TAX						
Silchar	0.80%	0.00%	0.00%			
Kolkata						
POI with Private Operators						
Airtel Kolkata	0.80%	0.00%	0.00%			
North East						
Cellone Shilong	2.73%	0.00%	0.00%			

_				
POL Competion Dans		م الما معاديات		
POI Congetion Repo	ort of M/s Idea C	ellular Ltd. f	or the mont	hs of April, May & June, 2009
	в	enchmark <0.5	%	
Name of Circle and POIs	April ,2009	May,2009	June,2009	Remarks
Bihar				
POI with Private Operators				
Aircel Patna Bothway	4.70%	0.00%	0.00%	
Airtel Ranchi OG	4.20%	3.70%	0.00%	
Airtel Muz. OG	3.10%	0.00%	0.00%	
Airtel BGP	0.00%	1.30%	0.00%	
Tata Jamshedpur	0.00%	2.10%	0.00%	
RIM Patna Bothway	2.40%	2.10%	0.00%	
				10 E1s augumentation is under process. The
RIM NLD Bothway	0.00%	0.00%	4.80%	augmentation is pending from Reliance end.
RIM ILD Bothway	3.10%	0.00%	0.00%	
Andhra Pradesh				
POI with Private Operators				
Aircel	0.68%	0.00%	0.00%	
Maharashtra				
POI with BSNL Level 2 TAX				
Gadchiroli	0.00%	1.94%	0.00%	
Mumbai				
POI with MTNL				
MTNL Dolphin Wireless	0.60%	0.00%	0.00%	
POI with Private Operators				
Delhi NLD	0.90%	0.00%	0.00%	
Pune GMSC	0.60%			
Kerala				
POI with Private Operators			0.000/	
Vodafone CMSP MSC1	0.99%	0.83%	0.00%	

POI Congestion Report of M/s	Vodafone Essar	Mobile Serv	rices Ltd. fo	or the months of April, May & June 2009
Name of Circle and POIs	Be	enchmark <0.5	%	Remarks
	April ,2009	May,2009	June,2009	i temarka
Gujarat				
POI with Private Operators				
Reliance JAL	5.58%	0.00%	0.00%	
Gujarat				
POI with Private Operators				
RIM Mobile	3.39%	0.00%	0.00%	
Rajasthan				
POI with Private Operators				
Idea 3	2.21%	0.00%	0.00%	
UP- East				
POI with Private Operators				
Reliance	0.00%	0.00%	1.56%	
Vodafone NLD	0.00%	0.00%	13.56%	39 E1 augmented with Vodafone NGN NLD
Vodafone UP-W	0.00%	0.00%	4.11%	
Spice NLD	0.00%	0.00%	27.56%	4 E1 augmented with Spice NLD
Maharashtra	0.00%	0.00%		
Cellone	2.19%	2.15%	2.73%	No Comments
Assam				
POI with Private Operators				
Aircel MSC1	1.20%	0.00%	0.00%	
J&K				
POI with BSNL Level 1 TAX				
				50 E1 applied & feasibility awaited from BSNL
Jammu	0.00%	11.10%	12.30%	end

POI Congestion Report of M/s Aircel Ltd. for the months of April, May & June, 2009										
Name of Circle and POIs	B	enchmark <0.5	%	Remarks						
Name of Circle and Pois	April ,2009	May,2009	June,2009	Kenidiks						
Tamilnadu										
POI with Pri vate Operators										
Airtel Salem	0.00%	0.00%	13.55%	Overflow is given thru Coimbatore POI						
Airtel Madurai Airtel Trichy	0.00%	0.00%	8.04% 8.82%	1 STM1 augmentation is in progress. Overflow is given thru Coimbatore POI						

POI Congestion R	April, May & June, 2009			
Name of Circle and POIs	Be	enchmark <0.5%	%	Remarks
	April ,2009	May,2009	June,2009	Reliaiks
Maharashtra				
POI with MTNL				
Goregaon Dolphin	NR	9.51%	0.00%	
POI with Pri vate Operators				
BPL Vodafone	NR	59.28%	0.00%	
BPL Vodafone	NR	7.39%	0.00%	
BPL Cellular	NR	0.00%	45.43%	
Hutch CMTS	NR	0.00%	24.44%	No Comments
BPL CVodafone1	NR	0.00%	5.78%	
J&K				
POI with Pri vate Operators				
Reliance	NR	0.00%	26.77%	No Comments
UP-E				
POI with Pri vate Operators				
Bharti	NR	0.00%	52.43%	No Comments
Tamilnadu				
POI with MTNL				
Bombay 2 FTN	NR	3.75%	10.79%	No Comments
Rajasthan				
POI with Pri vate Operators				
Shyam UASL	NR	0.00%	19.09%	No Comments
Madhya Pradesh				
POI with Pri vate Operators				
Vodafone Cellular	NR	0.00%	18.65%	No Comments

POI Congestion Report of M/s Dishnet Wireless Ltd. for the month of April, May & June 2009				
		enchmark <0.5%		
Name of Circle and POIs	April ,2009	May,2009	。 June,2009	Remarks
Andhra Pradesh				
POI with Private Operators				
Airtel Local	0.00%	13.53%	0.00%	
Mumbai POI with Private Operators				
Airtel	5.46%	0.00%	7.03%	
Airtel Malad	0.00%	0.00%	1.25%	Augmentation in progress
Andhra Pradesh				
POI with Private Operators				
Bharti	43.27%	0.00%	0.00%	
Kerala POI with Private Operators				
	3.05%	0.00%	0.00%	
Karnataka	3.0376	0.0078	0.0070	
POI with BSNL Level 2 TAX				
BSNL NLD	18.07%	2.12%	0.00%	
POI with Private Operators				
ldea	0.00%	14.72%	0.00%	
Bharti North East	34.45%	0.00%	0.00%	
POI with BSNL Level 1 TAX				
Shillong MSC1 Local	1.70%	0.00%	0.00%	
Shillong NLD	2.70%	0.00%	0.00%	
POI with Private Operators				
	0.000/	0.000/		AT for 1E completed. CDR comparision under
Airtel MSC2 Airtel Local	0.00%	0.00%	37.00%	process
Orissa	0.00%	0.00%	0.58%	Augmentation under progress
POI with BSNL Level 1 TAX				
Bhubaneshwar MSC1 Local	2.74%	0.00%	0.00%	
Bhubaneshwar MSC1 NLD	0.56%	0.00%	0.00%	
Cuttack	0.00%	0.00%	0.67%	Signalling fluctuation
POI with BSNL Level 2 TAX	0.000/	0.000/		a ana
Balasore Angul	0.00%	0.00%	46.67% 0.67%	Own OFC media outage, restored now BSNL media fluctuation
Phulbani	0.00%	4.00%	33.74%	BSNL media outage, restored now
Sambalpur	0.00%	0.00%	3.33%	Sambalpur OFC media outage, restored now
POI with Private Operators				
Idea Local	0.00%	0.00%	3.58%	E1 Augmentation
Delhi POI with Private Operators				
Tata	4 28%	0.00%	0.00%	
UP- East	4.2078	0.0078	0.0070	
POI with Private Operators				
BTSOL ILD	1.00%	0.00%	0.00%	
Aircel NLD	5.50%	0.00%	0.00%	
Airtel	0.00%	0.00%	26.99%	5 E1's request and will be added in next 2 days
Reliance	0.00%	0.00%	2.11%	10 E1's augmentation agreed and will be adde
UP- West	0.00 %	0.00 %	2.1170	this week end.
POI with Private Operators		1		1
Aircel NLD	6.26%	0.00%	0.00%	
J&K				
Cellone Jammu	0.00%	0.00%	7.66%	38 E1 A/T offered
Cellone Srinagar POI with BSNL Level 1 TAX	0.00%	0.00%	18.86%	43 E1 feasibility awaited
Jammu Local	1.26%	0.51%	0.00%	
Bihar	1.2070	0.0170	0.0070	
Cellone Patna	0.00%	0.00%	11.04%	63 E1 STM connectivity switch A/T is in progre
POI with BSNL Level 1 TAX	0.0070	0.0070	11.0470	, a la la la la progra
Raj Nagar NLD	0.00%	0.00%	14.29%	Overflow traffic towards L1 BSNL Budha Marg
POI with Private Operators				-
Airtel	0.00%	0.00%	7.00%	Requested already made to Airtel for augments
Aircel NLD	0.00%	0.00%	5.07%	Augmentation of E1 is in progress
RIM Himachal Pradesh	0.00%	0.00%	0.76%	
Timashar FTQUESIT				Demand note received for 5 E1 and payment u
Cellone Shimla	0.00%	1.84%	4.52%	process
POI with BSNL Level 2 TAX				
Shimla MSC1 Local	1.77%	0.00%	0.00%	
Shimla MSC1 NLD	1.08%	0.00%	0.00%	
Kolkata				
POI with BSNL Level 1 TAX Kolkata MSC-1 Local	0.82%	0.00%	0.00%	