Information note to the Press (Press Release No. 34/2009/QoS) Telecom Regulatory Authority of India

For Immediate Release

Tel. No.: 011-23230404 Fax: 011-23213036

E-mail: <u>advqos@trai.gov.in</u> Website: <u>www.trai.gov.in</u>

TRAI Releases Network/POIs congestion report of the Cellular Mobile Service Providers (CMSPs) for the months of October, November & December 2008

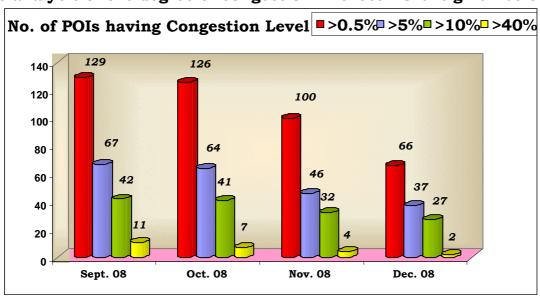
The growth of mobile network is taking place at a very rapid pace and about 10 million subscribers are added every month. In order to ensure seamless interconnection, TRAI has been monitoring the level of congestion at the Point of Interconnection (POI) between various service providers on a monthly basis. This parameter signifies the ease with which a customer of one network is able to communicate with a customer of another network. This parameter also reflects as to how effective is the interconnection between two networks. The benchmark notified by TRAI in the QoS Regulations for this parameter is <0.5%. This means out of 200 calls between two operators only one call should face congestion problem. The result of the monitoring reveals that in a number of areas, the degree of congestion between the operators is alarming. In a number of cities, the level of congestion between the networks of different operators is far more than this benchmark.

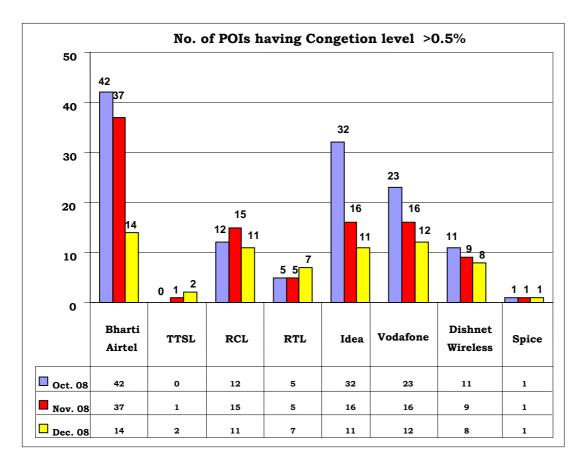
Cellular Mobile Service Providers have submitted their POIs Congestion Reports in TRAI for the months of October, November and December 2008.

- We have included only the Service Providers who do not meet the TRAI stipulated POI Congestion benchmark of <0.5% in any of their service areas.
- The POI Congestion Report analysis for the month of October, 2008 to December, 2008 shows that the performance of the CMSPs with respect to the congestion on POIs has improved in the month of December, 2008 as compared with the performance in September, 2008. During the period Cellular Mobile Telephone Subscriber base has increased from 315.31 million in September 2008 to 346.89 million in December 2008. The number of POIs having congestion has decreased from 129 in September, 2008 to 66 in December, 2008.
- Out of these 66 POIs in December, 2008, in 37 POIs, the level of congestion is more than 5% as compared to 67 POIs in September, 2008.
- The number of such POIs where the level of congestion is more than 10% is 27 in December, 2008, whereas it was 42 in the month of September, 2008.
- The number of worst affected POIs where congestion level is more than 40% is 2 in the month of December, 2008 whereas it was 11 in the month of September, 2008.
- In respect of POIs from Private CMSPs to BSNL/MTNL, the number of POIs having congestion has decreased from 68 in September, 2008 to 35 in the month of December, 2008.

- During the same period POI congestion among Private CMSPs has also decreased from 61 in September, 2008 to 31 in December, 2008.
- Amongst the private service providers, Bharti Airtel has the largest number of POIs having Congestion (14 POIs as of December '08) followed by Vodafone 12 POIs as of December '08), Reliance Communications and Idea (11 POIs each as of December '08), Dishnet Wireless (8 POIs).
- The Circles/ States more affected due to POI congestion are Bihar (22 PoIs) followed by North East, Rajasthan, UP-E and UP-W (each having 5 no. of congested PoIs).

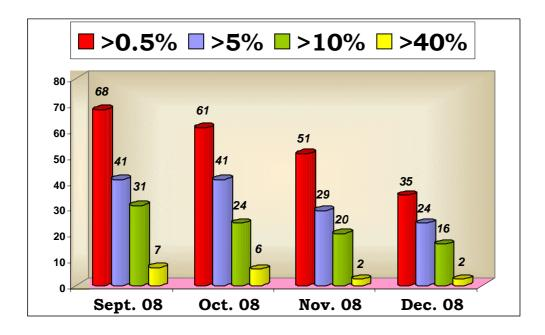
The analysis of the degree of congestion in these POIs is given below:-



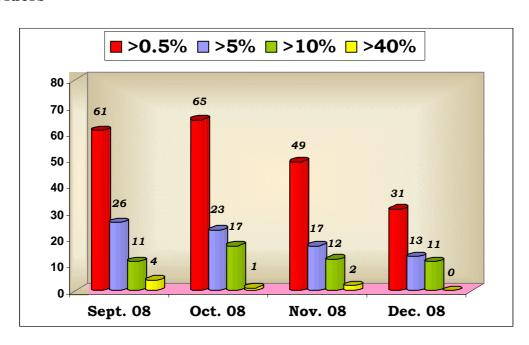


The POI congestion level between Private Service Providers and BSNL, and also among the Private Service Providers is given below in graphs: -

Number of POIs having congestion level between Private Service Providers and BSNL/MTNL



Number of POIs having congestion level among the Private Service Providers



Critical Analysis - Operator wise: -

The worst affected POIs where Congestion level on point of interconnections (POIs) is more than 10%, from Private Service Providers to BSNL and Private Service Providers to Private Service Providers for the month of December, 2008: -

	POIs b	etween Private	Operators	and BSNL	
Bharti Airtel	Tata Teleservices	Reliance Com/ Reliance Telecom	Idea Cellular	Vodafone	Dishnet Wireless
UP-W: Level -2 Almora = 32%	AP :- Cellone = 14.40%	Reliance Comm. AP:- Cellone = 21.75%	Bihar :- Cellone = 12.40%	AP: - Cellone = 12.70%	North East:- Shilong NLD = 12.46%
		Bihar :- Cellone = 16.94%	Airtel Ranchi OG = 10.20%	Haryana:- Cellone = 28.37%	Bihar :- Patna – 16.84% Ranchi = 14.91%
		Reliance Telecom	UP-W :-		1.03170
		Bihar :- Level -2 Saharsa = 16.90%	Level -2 Kotdwar = 44.51%		
		HP: -Shimla = 37.30%	Almora = 36.77%		
		North East:- Cellone Shilong = 43.03%			

Bharti Airtel	Tata Teleservices	Reliance Com/ Reliance Telecom	Idea Cellular	Vodafone	Dishnet Wireless
Bihar :- Dishnet Aircel	AP :-	Reliance Comm.	UP-W :-	Bihar:- Airtel Patna = 14%	_
= 13.12% Reliance WLL	Idea Cellular = 15.30%	Bihar: - Bharti Ranchi =	Reliance = 16.60%	Airtel Ranchi = 21% Airtel Bhagalpur = 25%	
= 19% RTL = 16.38%		13.50% Rajasthan :-		RIM = 30.85%	

The non-provisioning and insufficient provisioning of telecom circuit resource as per traffic requirements leads to:

- > inter-network congestion at the Point of Interconnection (POI)
- loss of calls
- > repeated call attempts by consumers
- > deterioration in Quality of Service (QoS)

consumer dissatisfaction.

The network congestion report of all CMSPs for the period October, November and December 2008 is placed at TRAI website – www.trai.gov.in

Contact Address in case any clarification required:

Advisor (QoS), TRAI Mahanagar Doorsanchar Bhawan, Jawahar Lal Nehru Marg (Old Minto Road), New Delhi - 110002. Telephone - 011 - 23230404

Authorised for issue

Advisor (QoS)

	Coı	nparat	ive P	OI Con	gestio	n level	of Ce	llular I	Mobile	Servi	e Prov	viders				
Operators	Se	ptemb	er, 20	08	C	October	, 200	3	No	ovemb	er, 20	08	D	ecemb	er, 200)8
	>0.5 %	>5.0%	10.09	40.0 %	>0.5%	>5.0%	10.0%	40.0%	>0.5 %	>5.0%	10.0%	40.0%	>0.5 %	>5%	>10%	>40%
Bharti Airtel	41	20	11	2	42	16	8	0	37	12	9	0	14	7	4	0
Tata Teleservices	1	1	1	0	0	0	0	0	1	1	1	1	2	2	2	0
RCL	19	9	5	0	12	5	5	0	15	8	3	0	11	5	4	0
RTL	7	5	5	2	5	5	4	1	5	5	5	0	7	4	3	1
Idea	19	13	7	5	32	16	13	5	16	8	5	2	11	5	5	1
Vodafone	22	10	7	2	23	13	8	1	16	6	6	1	12	9	6	0
Dishnet Wireless	18	9	6	0	11	9	3	0	9	6	3	0	8	5	3	0
Aircel Limited	1	0	0	0	0	0	0	0	0	0	0	0	0	0	0	0
Spice	1	0	0	0	1	0	0	0	1	0	0	0	1	0	0	0
Total	129	67	42	11	126	64	41	7	100	46	32	4	66	37	27	2

			Analy	vsis - N	o. of P	OIs hav	ing co	ngestic	n level	License	Servic	e Area v	vise				
SL.	Circles	Se	ptemb	er, 200)8		Octobe	er, 2008	3	N	ovemb	er, 2008	1	:	Decemb	er, 2008	
No.		>0.5%	>5%	>10%	>40%	>0.5%	>5%	>10%	>40%	>0.5%	>5 %	>10%	>40%	>0.5%	>5%	>10%	>40%
1	Andhra Pradesh	2	2	2	0	2	2	2	0	3	2	2	1	4	4	4	0
2	Assam	5	1	1	0	_	2		0		1	1	0	2	0	0	0
3	Bihar	19	12	9		20	14	9	1	17	13	10	1	22	16	14	0
4	Chennai	2	1	0	0	2	0	0	0	1	0	0	0	0	0	0	0
5	Delhi	3	0	0		1	0		0	1	0	0	0	0	0	0	0
6	Gujarat	11	5	3	0	10	6	-	0	3	0	0	0	3	2	0	0
7	Haryana	7	6	4		5	3	3	0	2	1	1	0	2	1	1	0
8	Himachal Pradesh	9	4	3	2	7	4	4	2	11	6	4	1	3	2	1	0
9	J & K	3	1	1	0		1	0	0	3	1	0	0	0	0	0	0
10	Karnataka	3	2	1	0	3	1	1	0	2	0	0	0	1	0	0	0
11	Kerala	4	2	0	0	16	4	1	0	2	0	0	0	0	0	0	0
12	Kolkata	2	1	1	0	1	1	1	0	2	0	0	0	0	0	0	0
13	Madhya Pradesh	0	0	0	0		1	1	0	1	1	0	0	0	0	0	0
14	Maharashtra	13	7	1	0	16	6	2	0	9	3	0	0	4	0	0	0
15	Mumbai	10	0	0	0		2		0	11	0	0	0	2	0	0	0
16	North East	6	6	4	1	5	5	4	1	4	4	3	0	5	4	2	1
17	Orissa	0	0	0	0	0	0	0	0	0	0	0	0	1	0	0	0
18	Punjab	1	1	1	0	_		0	0		0	0	0	0	0	0	0
19	Rajasthan	5	4	3	1	2	1	1	0	5	3	3	0	5	3	1	0
20	Tamilnadu	4	2	0	0	0	0	0	0	1	0	0	0	0	0	0	0
21	UP - East	6	5	4	_	6	4	1	0	8	5	3	0	5	0	0	0
22	UP - West	10	5	4	3	9	7	6	3	8	6	5	1	5	5	4	1
23	West Bengal	4	0	0	0	1	0	0	0	2	0	0	0	2	0	0	0
	Total	129	67	42	11	126	64	41	7	100	46	32	4	66	37	27	2

POIs Congestion Report of M/s Bharti Airtel Limited for the month of October, November & December 2008

		Benchmark <0.5%	<u>/</u>	
Name of Circle and POIs	October, 2008		December, 2008	Action Taken Report
Bihar	·		ŕ	
Cellone	9.10%	4.90%	8.72%	A/T in progress for 126 E1's
POI With BSNL Level 1 TAX	0.000/	0.000/	0.000/	
Patna POI With BSNL Level 2 TAX	0.00%	0.60%	0.00%	
Aarah	1.20%	0.00%	0.00%	
POI with Private Operators	1.2070	0.0070	0.0070	
				60 E1's augmentation in last week of
Dishnet Aircel	15.90%	12.20%	13.12%	Dec'08
				37 E1's augmented, 75 E1 augmentation
Reliance WLL/WLN	25.00%	11.00%	19.00%	in progress
Reliance Telecom	17 200/	19 500/	16 200/	20 E1's augmented, 100 E1 augmentation
Reliance relection	17.20%	18.50%	16.38%	in progress 40 E1's augmented, 63 E1 augmentation in
TATA Mobile/Fix	3.10%	0.00%	1.50%	progress
Gujarat	0.7076		110070	IF59
POI with BSNL Level 2 TAX				
Amrelli	0.00%	0.00%	5.25%	Temporary congestion due to link outages
Haryana				
POI with Private Operators	0.500/	0.000/	0.000/	
Vodafone Himachal Pradesh	0.56%	0.00%	0.00%	
POI with BSNL Level 2Tax				
Hamirpur	0.00%	0.62%	0.00%	
POI with Private Operators				
BTSOL NLD	0.80%	0.00%	0.00%	
Kolkata				
POI with Private Operators				
RIM Kolkata	0.00%	1.22%	0.00%	
Madhya Pradesh Cellone	13.33%	0.00%	0.00%	
POI with BSNL Level 1 Tax	13.3376	0.0076	0.0076	
Bhopal Arera OG	0.00%	7.89%	0.00%	
Maharashtra & Goa				
Cellone	9.22%	0.00%	0.00%	
Cellone Sakkadara	8.12%	0.00%	0.00%	
POI with Private Operators	40.000/	0.050/	0.000/	
Bharti_ Idea Tata Nasik	18.00% 0.00%	2.95% 0.80%	0.00% 0.00%	
Tata CDMA Mumbai	3.40%	0.00%	0.00%	
Reliance WLL Outgoing	1.40%	0.00%	0.00%	
Reliance Pune	8.32%	2.33%	0.92%	We had applied for 70 E1 Reliance agreed to provide only 50 E1s. Out of these 50, Reliance provided 10 E1s with Pune GMSC. Remaining 40 E1s will be provided from Solapur in Jan '09
Idea Outgoing, Pune	4.91%	0.00%	0.00%	
Idea Outgong	10.28%	0.00%	0.00%	
BPL	3.30%	5.54%	0.85%	Augmentation of 30 E1s for outgoing done. Remaining augmentation in progress.
Tamil Nadu				
Policing Mebile Change Airtel OC				
Reliance Mobile Chennai Airtel OG	0.00%	2.52%	0.00%	
UP - East	0.0070	2.02/0	0.0070	
				126 E1s AT is in progress, remaining 391
Cellone	8.47%	12.49%	2.33%	E1s feasibilty awaited
POI with BSNL Level 1 TAX				
IndraNagar Tax (B)	0.00%	4.00%	0.00%	
				40 E1s feasibility awaited since 14 May,
Indiranagar Axe Exch. MSC-1	25.68%	14.36%	1.52%	08.
Indranagar Axe. Exch.	6.26%	9.56%	1.52%	
POI with Private Operators				30 E1s augmentation & traffic optimization
Reliance Fixed Reliance Mobile	0.84% 7.25%	2.11% 12.00%	1.94% 0.00%	is under progress
Idea Cellular	3.37%	3.48%	0.00%	

West Bengal				
POI with Private Operators				
Vodafone WB	1.61%	1.77%	0.00%	
Mumbai				
POI MTNL				
Dolphin Total	1.50%	1.00%	0.00%	
POI with Private Operators				
Tata CDMA Total	1.00%	0.80%	0.00%	
Tata CDMA Total	0.75%	1.50%	0.00%	
Tata CDMA Total	2.00%	0.00%	0.00%	
Reliance Fixed	1.25%	0.00%	0.00%	
Reliance CDMA Total	0.00%	0.85%	0.00%	
BPL	1.35%	1.50%	0.00%	
BPL MAH Total	1.75%	1.25%	0.00%	
Bharti-Vodafone Total	2.15%	1.25%	0.00%	
BTSOL Fixed Total	0.00%	1.22%	0.00%	
Idea Mumbai Total	0.00%	1.50%	0.00%	
Idea MAH Total	0.65%	1.25%	0.00%	
Tata Fixed line Total	1.60%	1.50%	0.00%	
Chennai				
POI with Private Operators				
Reliance	4.40%	4.40%	0.00%	
Punjab				
POI with Private Operators				
BTSOL NLD	1.70%	0.00%	0.00%	
BTSOL ILD	1.31%	0.00%	0.00%	
Assam				
Cellone	27.00%	0.00%	0.00%	
POI with BSNL Level 2 TAX				
Silchar	0.00%	15.00%	0.00%	
UP -WEST				
				1 STM augmented on 24th Dec.
				Congestion would now be within
Cellone	8.69%	32.17%	6.70%	benchmark.
POI with BSNL Level 2 TAX				
				2 E1s Feasibility awaited since 15th Sept.
Almorah	1.69%	0.00%	32.00%	2007
POI with Private Operators				
Reliance Fixed	0.00%	2.96%	0.00%	
Reliance Mobile	3.48%	11.57%	0.00%	

POIs Congestion Report	of M/s Tata Tel	eservices for t 2008	the months of	f October, November & December
	I	Benchmark <0.59	%	Author Taller Broom
Name of Circle and POIs	October ,2008	November,2008	December,2008	Action Taken Report
Andhra Pradesh				
Cellone Safabad	0.00%	0.00%	14.40%	Need to augment
POI with Private Operators				
Idea NLD	0.20%	56.20%	0.00%	
Idea from GMSC	0.00%	0.00%	15.30%	Need to augment new Pol with ZTE is under progress

POIs congestion Report of M/s Reliance Communications Ltd. for the month of October, November & December,2008

	Benchmark <0.5%				
Name of Circle and POIs	October,	November,	December,	Action taken report	
Andhas Dasdash	2008	2008	2008		
Andhra Pradesh					
				Applied for 130 E1s on 28.10.08. BSNL	
				has informed these are currently not feasible. Matter is also escalated to Ops	
0 "				BSNL HQ.	
Cellone	27.50%	23.00%	21.75%	DONE FIG.	
Bihar				T (00 F4	
Cellone, Bihar	16.30%	17.50%	16.94%	Testing completed for 63 E1s. Augmentation is argeted by 20.1.09	
POI with BSNL Level 1 TAX	10.3070	17.5070	10.3470	Augmentation is argeled by 20.1.09	
Rajender Nagar	3.00%	0.00%	0.00%		
POI with BSNL Level 2 TAX					
MUZAFFARPUR	2.10%	0.00%	0.00%		
POI with Private Operators				20 Eta sugmentation on C 1 00 Add 10	
				20 E1s augmentation on 6.1.09 . Add 10 E1s expected by 15.1.09. Overflow	
Bharti	0.00%	9.40%	13.50%	reduced to 40%. Add 38 E1s by 31.1.09	
Karnataka					
POI with BSNL Level 2 TAX - Basic					
POIs					
Hasan TAX	1.10%	0.00%	0.00%		
Somwarpet Maharashtra	20.70%	0.74%	0.00%		
POI with Private Operators	-				
Idea Cellular	0.00%	8.28%	0.00%		
Rajasthan	0.0070	0.2070	0.0070		
				Applied for 63 E1s in Sept' 08. Demand	
Cellone	0.00%	0.00%	0.79%	Note awaited	
POI with BSNL Level 1 TAX					
Jhunjhunu	11.80%	0.00%	0.00%		
POI with Private Operators				4 E1s augmented on 8.1.09. No congestion	
Shyam	0.00%	1.60%	13.50%	now.	
UP - East	0.0070	1.0070	10.0070	now.	
POI with Private Operators					
Airtel,Lucknow	0.00%	6.59%	1.50%	63 E1s are under discussion with Airtel	
UP - W					
POI with Private Operators					
Bharti	0.00%	0.90%	0.00%		
Idea	0.00%	7.10%	0.00%		
West Bengal POI with Private Operators					
POI with Private Operators				3 E1s augmented. Rest augmentation of	
Bharti	0.00%	2.70%	2.80%	13 E1s is pending for Provisioning.	
				5 E1s under augmentation will be	
Tata	0.00%	0.00%	3.60%	augmented by 17.1.09	
Haryana					
				Demand Note is received for 40 E1s. BSNL	
				is not allowing installation of our equipment	
				due to dispute payment issue of Rs. 9.5	
Cellone, Haryana	2.40%	1.80%	1.71%	lacs, matter escalated to BSNL HQ also.	
POI with BSNL Level 2 TAX - Basic F		110010			
Ambala					
Chennai					
Cellone	0.60%	0.00%	0.00%		
Himachal Pradesh					
				IUC issues resolved. Reconciled payment	
				by 9.1.09 . BSNL Demand Note for 5 E1s	
Cellone, Himachal Pradesh	4.80%	6.90%	6.48%	by 15.1.09. Commissioned by 31.1.09	
POI with BSNL Level 2 TAX - Basic	4.0070	0.9070	0.4070		
POIs					
Bilaspur	0.00%	0.99%	0.00%		
Hamirpur	25.00%	22.41%	0.00%		
Solan	4.80%	0.00%	0.00%		
Mumbai	-				
POI with Private Operators	+			10 E1s augmentation on E 1 00 No	
Vodafone	0.00%	0.00%	1.80%	10 E1s augmentation on 5.1.09. No congestion now.	
Kolkata	0.0070	0.0070	1.0070	Congestion now.	
POI with Private Operators				1	
Bharti	0.00%	2.70%	0.00%		

POIs Congestion Repor	POIs Congestion Report of M/s Reliance Telecom Ltd. for the months of October, November & December,2008						
Name of Circle and POIs		Benchmark < 0.59	%	Action Tolon Bonost			
Name of Circle and Pols	October,2008	November,2008	December,2008	Action Taken Report			
Bihar							
POI with BSNL Level 2 TAX							
Saharsa	14.70%	16.90%	16.90%	Augmentation of Pol is approved but as per the instructions of SSA. Pol built up has to be shifted from Microwave building to TAX building BSNL order for the same is awaited.			
Katihar							
POI with Private Operators							
Airtel Local Bihar	8.80%	13.40%	1.12%	Final overflow route, atleast 1 E1s augmentation planned in January which will remove congestion in all Airtel Pol			
Himachal Pradesh							
POI with BSNL Level 1 TAX							
Shimla	33.16%	36.93%	37.30%	Advise note received for 8 E1s, to be commissioned by 2nd week of January			
Assam							
POI with Private Operators							
Aircel Guwahati	0.00%	0.00%	0.60%	No comments			
Airtel Guwahati	0.00%	0.00%	2.60%	No comments			
North East							
Cellone Shilong	49.18%	17.83%	43.03%	STM4 between new MSC and BSNL required for enhancing has been tested and found OK. But the AT papers are still to be signed from the concerned person from BSNL end. Only after signing, BSNL will release the circuits, thereby bringing down the utilisation			
POI with BSNL Level 2 TAX							
Shilong	17.37%	13.86%	8.85%	STM4 between new MSC and BSNL required for enhancing has been tested and found OK. But the AT papers are still to be signed from the concerned person from BSNL end. Only after signing, BSNL will release the circuits, thereby bringing down the utilisation			

POI Congetion Report of M/s Idea Cellular Ltd. for the month of October, November & December, 2008

	1	Benchmark <0.59	%	Astion Taken Deposit			
Name of Circle and POIs	October,2008	November,2008	December,2008	Action Taken Report			
Bihar							
Callaga Batas OO	0.000/	0.000/	40.400/	E1 augmentation under process with BSNL			
Cellone Patna OG POI with Private Operators	0.00%	0.00%	12.40%				
Airtel Patna OG	19.00%	8.00%	0.00%				
Airtel Ranchi OG	13.00%	0.00%	10.20%	32 E1 augmentation in process			
BTSOL NLD	0.00%	4.00%	1.00%	Augmentation under process			
BTSOL ILD	0.00%	1.00%	1.20%	Augmentation under process			
Tata Patna	12.00%	0.00%	0.00%	riaginonialion andoi process			
RIM NLD	0.00%	0.00%	4.00%	8 E1 augmentaion in process			
VSNL NLD	0.00%	0.00%	0.80%	Augmentation under process			
Rajasthan				· ·			
POI with Private Operators							
Spice Jaipur	0.00%	0.00%	1.32%	Overfllow defined on other NLD's			
UP - West							
POI with BSNL Level 2 TAX							
				AT for augmentation of 2 E1s done.			
Kotdwar	52.81%	71.49%	44.51%	Approval from BSNL awaited.			
				2 ports approved for augmentation AT is			
Almora	54.09%	35.00%	36.77%	not scheduled from BSNL end.			
ALMR MSS3	40.71%	0.00%	0.00%				
POI with Private Operators							
Vodafone - UP -E	23.96%	0.00%	0.00%				
				Ports augmentation is pending from RIL			
RIL-UPW	25.30%	18.04%	16.60%	end.			
RIL-UPW	11.38%	0.00%	0.00%				
Maharashtra							
POI with BSNL Level 2 TAX							
Beed	3.60%	0.00%	0.00%				
Jalna	1.40%	0.00%	0.00%				
Jalgaon	0.00%	2.75%	0.00%				
Nanded	0.81%	0.00%	0.00%				
Pen	0.00%	1.63%	0.00%				
0 "	0.000/	E E40/	0.500/	Accidental congestion due to blocking of			
Sangli	2.29%	5.51%	2.58%	partial devices - 2nd and 5th Dec '08			
POI with Private Operators Idea Mumbai	1.51%	0.00%	0.00%				
	1.51%	0.00%	0.00%				
Kerala	0.570/	0.000/	0.000/				
Cellone MSC1	2.57% 2.79%	0.00%	0.00%				
Cellone MSC5 POI with BSNL Level 2 TAX	2.79%	0.00%	0.00%				
Thiruvalla	0.00%	0.78%	0.00%				
POI with Private Operators	0.00%	0.78%	0.00%				
Vodafone CMSP MSC1	5.56%	0.00%	0.00%				
Vodafone CMSP MSC1	9.88%	0.00%	0.00%				
Vodafone CMSP MSC3	0.67%	0.00%	0.00%				
Vodafone CMSP MSC5	1.16%	0.00%	0.00%				
Vodafone NLD MSC1	0.97%	0.00%	0.00%				
Airtel MSC3	30.00%	0.00%	0.00%				
Reliance ILD MSC1	3.83%	0.00%	0.00%				
Reliance ILD MSC3	0.54%	0.00%	0.00%				
Reliance NLD MSC2 Reliance NLD MSC3	1.21% 0.70%	0.00%	0.00%				
Reliance NLD MSC3 Reliance Mobile MSC1	7.23%	0.00%	0.00%				
VSNL NLD MSC1	1.81%	0.00%	0.00%				
Tata Mobile MSC3	1.02%	0.00%	0.00%				
Haryana							
Cellone Panipat	25.29%	0.00%	0.00%				
Himachal Pradesh	20.2070	3.0070	3.0070				
Cellone	62 03%	47.80%	0.00%				
POI with BSNL Level 1 TAX	62.93%	47.00%	0.00%				
Shimla	56 62%	19.08%	0.00%				
Snimia Shimla	56.62% 0.00%	7.47%	0.00%				
	0.00%	0.99%	0.00%				
	u UU%	0.99%	0.00%	İ			
Shimla ILD POLwith RSNL Level 2 TAY	0.0070						
Shimia ILD POI with BSNL Level 2 TAX Mandi	0.00%	1.37%	0.00%				

POI Congestion Repor	I Congestion Report of M/s Vodafone Essar Mobile Services Ltd. for the month of October, November & December 2008							
		Benchmark <0.59	%					
Name of Circle and POIs	October,2008	November,2008	December,2008	Action Taken Report				
Delhi		,						
POI with Private Operators								
Reliance NLD	2.97%	2.97%	0.00%					
Bihar								
POI with Private Operators								
Airtel O/C	97.00%	0.00%	0.00%	N				
Airtel OG Patna Airtel OG Ranchi	0.00%	0.00% 76.12%	14.00% 21.00%	No comments Augmentation of 15 E1 is in process				
Airtel OG Ranchi Airtel OG Bhagalpur	0.00%	24.77%	25.00%	Augmentation of 5 E1 is in process				
RIM Patna	0.00%	0.00%	30.85%	Augmentation of 5 E1 is in process				
Kerala	315575	0.0070						
Cellone	2.41%	1.63%	0.00%					
Punjab								
POI with Private Operators								
Spice Jalandhar	0.00%	1.64%	0.00%					
Reliance NLD	3.08%	0.62%	0.00%					
Andhra Pradesh								
Cellone	13.70%	4.70%	12.70%	36 no. of E1s demand pending with BSNL				
Gujarat	13.7070	4.7070	12.70/0	since Apr'07				
POI with BSNL Level 2 TAX	0.400/	0.000/	0.000/					
Ahmedabad1 GMSC9	2.18%	0.00%	0.00%					
Ahmedabad2 GMSC9 Ahmedabad3 GMSC9	9.62%	0.00%	0.00%					
	13.22%	0.00%	0.00%					
Ahmedabad4 GMSC9	7.42%	0.00%	0.00%					
Ahmedabad3 MSC1	7.57%	0.00%	0.00%					
POI with Private Operators	0.700/	0.000/	0.000/					
CMPS Airtel MSC5	2.78%	0.00%	0.00%					
BSO RIM WS O/G MSC3	20.66%	0.00%	0.00%	Now 14 nom domanded on 20 12 2000				
RIM Mobile	0.00%	0.00%	7.71% 0.00%	New 14 pcm demanded on 20.12.2008				
RIM MSC1 BSO 93 O/G	5.76%	0.00%		New Energy demanded on 20 12 2000				
RIM MSC2 BSO 93 O/G	0.00%		2.40%	New 5 pcm demanded on 20.12.2008				
RIM2 MSC3		1.27%	0.00%					
RIM MSC8	0.00%	0.99%	0.00%					
RIM MSS03 Idea MSC1	0.00%	1.54% 0.00%	0.00%					
Idea MSC1	0.85%	0.00%	0.00%					
Rajasthan	0.0070	0.0070	0.0070					
Cellone	0.00%	0.00%	9.35%	67 E1 Augmentation in progress				
Cellone NLD	0.00%	2.20%	0.00%	c : //aginomation in progress				
POI with Private Operators	2.2370		3.5570					
Reliance NLD	0.00%	16.58%	0.00%					
				Reliance ILD is a seeker and has not				
Reliance ILD	0.00%	10.50%	6.91%	applied for any augmentation				
Reliance Cellular	0.00%	12.70%	0.00%					
Tata Haryana	3.24%	0.00%	0.00%					
Cellone	39.94%	37.38%	28.37%	219 E1's demand pending with BSNL end.				
POI with Private Operators	22.0.70	21.0070		Description				
REL NLD	16.48%	0.00%	0.00%					
Reliance ILD	0.00%	0.00%	0.00%					
Maharashtra								
Cellone	5.76%	3.21%	2.71%	No comments				
POI with Private Operators	0.440/	0.0007	0.0007					
Reliance Mum	2.11%	0.00%	0.00%					
Mumbai POI with Private Operators								
RIL-Local FWT	0.69%	0.00%	0.00%					
RIL NLD	32.00%	0.00%	0.00%					
RIL WLL	20.38%	0.00%	0.00%					
RIL CDMA Mah	0.00%	0.00%	0.75%	No comments				

POI Congestion Report of M/s Dishnet Wireless Ltd. for the month of October, November & December 2008									
	ı	Benchmark <0.5	%						
Name of Circle and POIs	October,2008	November,2008	December,2008	Action Taken Report					
Assam									
POI with BSNL Level 1 TAX									
Guwahati MSC2 NLD	0.00%	3.19%	0.00%						
Jorhat MSC1	6.01%	0.00%	0.00%						
North East									
POI with BSNL Level 1 TAX									
Shillong MSC1 Local	6.87%	0.00%	1.81%	No comments					
Shillong NLD	12.73%	9.08%	12.46%	No comments					
Dimapur MSC-1 Local	10.12%	16.61%	6.02%	No comments					
Orissa									
POI with BSNL Level 1 TAX									
Bhubaneshwar MSC1 NLD	0.00%	0.00%	4.53%	No comments					
J&K									
POI with BSNL Level 1 TAX									
Jammu Local	0.00%	1.54%	0.00%						
Jammu NLD	5.49%	8.82%	0.00%						
Srinagar MSC1 Local	0.00%	2.57%	0.00%						
Bihar									
POI with BSNL Level 1 TAX									
Patna MSC1 ILD	2.96%	0.00%	0.00%						
Patna Local	6.15%	12.40%	9.85%	No comments					
Patna NLD	5.80%	0.00%	0.00%						
Patna MSC2 Local	8.80%	21.70%	16.84%	No comments					
Panchi MSC1	2 38%	0.00%	0.00%						

0.00%

0.00%

0.00%

0.00%

14.91%

0.68%

0.00%

No comments

No comments

2.38%

0.00%

0.00%

13.22%

Ranchi MSC1
Ranchi MSC1 Local

Kolkata NLD

Himachal Pradesh POI with BSNL Level 2 TAX
Shimla MSC1 Local

POI with BSNL Level 1 TAX

POI Congestion Report of M/s Spice for the month of October, November & December,2008				
Name of Circle and POIs	Benchmark <0.5%			
	October,2008	November,2008	December,2008	Action Taken Report
Karnataka				
POI with BSNL Level 1 TAX				
WMS TX Bangalore	2.00%	4.20%	4.10%	No comments